A Real Options Perspective on the Future of the Euro^{*}

by Fernando Alvarez, University of Chicago and Avinash Dixit, Princeton University

This version: August 28, 2012

Abstract

A break-up of the Eurozone is regarded as inevitable by many. This will be a costly and irreversible decision in conditions of continuing uncertainty, therefore amenable to analysis in the real options framework. We do so by solving as an optimal stopping n-dimensional problem with: (1) country-specific shocks, (2) the "convergence" of member economies, and (3) a complete break-up versus individual country departures. In calibrated solutions for a symmetric case we find a non-negligible but small option value. Furthermore we find a new theoretical results on the non-monotonicity of abandonment threshold with respect to volatility.

E-mail addresses of authors:

Alvarez: f-alvarez1@uchicago.edu Dixit: dixitak@princeton.edu

^{*}This is a preliminary version of work still in progress, circulated to get comments and to draw attention to this approach to an important current policy issue. Please do not quote or cite without our consent. Dixit thanks Nuffield College, Oxford for its hospitality during the time when part of this work was done, and the economic theory workshop audience there for useful early feedback. We thank the comments by Harald Uhligh, Ivan Werning and Benot Chevalier-Roignant.

1 Introduction

The possibility that the Eurozone may break up, either completely, or partially through voluntary or forced exit of one or more member countries, is no longer regarded with horror. Indeed, in a matter of months it has shifted from being unmentionable to being unavoidable by many. The up-front costs of such a break-up are recognized to be high, but the benefits to some countries of being able to pursue independent monetary policies better tailored to their distinct circumstances may outweigh the loss of benefits of membership of a large currency area. However, there is considerable uncertainty about future economic shocks and therefore about the balance of future flows of benefits. Therefore any break-up becomes a decision involving irreversible immediate costs and uncertain future benefits.

The theory of such decisions has been developed in considerable detail and has found many applications; expositions include Dixit and Pindyck (1994), Trigeorgis (1996), Stokey (2008), and Chevalier-Roignant and Trigeorgis (2012). The most important general insight is that most such decisions are not of a now-or-never nature; they include an option to wait for better information. Therefore they have been amenable to analysis using methods similar to those used for pricing financial options, and using that analogy they have been called real options. In this paper we explore these methods to model the break-up decisions for the euro.

The optimal timing of any break-up is an important and frequently discussed issue, but there is surprisingly little theoretical literature on it from the real option perspective. The only closely related paper we have been able to find is Strobel (2007), who modeled the decision of one country to join the European Monetary Union, but the break-up decisions involve different considerations. The work by Fuchs and Lippi (2006) address in a rich dynamic game set-up the issue of break-up. In their model countries flow utility are subject to random variation, and thus the break-up does include an option value. Yet given the complexity of the strategic interactions their model is parameterized in relatively simple way.

The general problem is quite complex to analyze theoretically, and we have simplified it drastically to obtain some initial intuitions and results. Our main two simplifications are to use a reduced-form model to capture the behavior of the private sector and to consider the maximization problem for the collective of all country members. At some point it would be useful to attempt a better macroeconomic structural specification, but for a first effort that proves intractable. We also make some restrictive assumptions such as symmetry, which allows us to drastically reduce the dimension of the state space. While we conduct a partial analysis of the decision of one country to leave the union, this is only a first step in modeling a noncooperative game of exit. All these assumptions are explained in detail at the appropriate points below.

The main finding is that for the benchmark values of the parameters the value of the option to wait, while significant, is not very large. Treating the decision as a now-or-never choice, ignoring the opportunity to wait for better information, will not lead to a large economic loss. Of course this means a faster abandonment.

The finding that the option to wait is relatively unimportant may seem a disappointing or negative conclusion. However, it could not have been obtained from pure intuition or pure theoretical modeling. Indeed, the intuition about irreversible decisions under uncertainty built from the literature cited above has been that option values have a large effect on optimal decisions to invest or disinvest. One reason the present situation is different is that the volatility of the underlying stochastic process of country-specific shocks is relatively small, compare with the volatility of a project typically analyzed in the real options literature. Another reason is that we assume that deviations that are common across all country members are efficiently corrected by the collective. This requires a blend of theoretical modeling and empirical calibration; therefore we think our work and its results merit attention.

Next, we find that the exit of a country with a large misalignment can be optimal for it even though the optimal aggregate union policy at this point will be to persevere with the common currency. The single country's optimum can be aligned with the aggregate optimum either if the cost of its exit is made disproportionately larger, or its benefit from staying in is made sufficiently large. We are currently exploring the numerical magnitudes of these penalties or bonuses, and hope to report on them in a revised version of the paper soon.

Finally, we show that the optimal abandonment threshold can be either a decreasing or an increasing function of the volatility parameter σ , depending on whether the speed of mean reversion of all countries is larger than the discount factor. Indeed for our preferred benchmark values we find the threshold to be decreasing on σ . This seems to contradict the intuition about option values, namely that they are more important when there is greater uncertainty. However, the reason is that the abandonment threshold that would be employed if the only choice available were to abandon now or never is itself a decreasing function of σ . The difference between the optimal threshold and the now-or-never threshold, which captures the pure option value of waiting, is an increasing function of σ , but this aspect is often not strong enough to overcome the effect of σ on the now-or-never threshold. Thus our model and results enriches and deepens the general intuition about the interpretation of the pure option value of waiting, with potentially applications in many other problems.

2 The model

The member countries are labeled i = 1, 2, ..., n. For reasons of tractability we assume that the countries are symmetric in their macroeconomic structure, although they are subject to country-specific random shocks. Of course symmetry is not true in the Eurozone; the member countries have very different sizes, and diverse economic and political structures. We can think of the zone in terms of subgroups of similar-sized and perhaps similarly situated countries: (1) Germany, (2) France and Belgium, (3) Italy, (4) Spain, Portugal and Ireland, and (5) the rest. Therefore in the numerical calculations that follow we have chosen n = 5.

Each country i has a state variable X_i , which measures the gap from the ideal monetary target for country i in the absence of policy. In practice this could be measured by the departure of the country's real exchange rate from the ideal equilibrium or PPP level. The states follow the dynamics

$$dX_i = -\mu \ X_i \ dt + \sigma \ dw_i + \sigma_c \ dw_c \,, \tag{1}$$

where the exogenous parameter μ is the rate of convergence to PPP, and the w_i are Wiener process representing random shocks, the w_i for i = 1, 2, ..., n being country-specific shocks and w_c a common shock, with

$$E[dw_i] = 0, \ E[dw_i^2] = dt \text{ for all } i, \text{ and } E[dw_i dw_j] = 0 \text{ for all } i \neq j.$$
(2)

If each country *i* had an independent monetary policy, its central bank could use it to keep $X_i = 0$, the ideal equilibrium or PPP level, at all times. In the European union, the common central bank must have the same policy for all. We denote this policy by Z, which changes the countries' deviations to $x_i = X_i - Z$.

The parameters μ and σ include two aspects of the concept of "convergence" of Eurozone economies that was thought to be important when the project was launched. A larger μ means that idiosyncratic deviations from PPP decline faster; a smaller σ means that idiosyncratic shocks are less important. In Section 5 we will obtain benchmark estimates for these parameters based on the macroeconomics literature, and derive numerical results for these benchmark values and for a range surrounding them. A hopeful scenario for the Eurozone will correspond to faster convergence, that is, a larger μ and/or a smaller σ , than our central benchmark numbers.

Country i's flow benefit from belonging to the Eurozone is

$$u_i = \alpha - \frac{1}{2} \beta x_i^2.$$
(3)

The benefit of membership under ideal conditions ($x_i = 0$; no exchange rate misalignment) for country *i* is α . Convexity of the loss due to misalignment is intuitive; then the quadratic is just a simple way to capture it.

In a more general asymmetric model the coefficients could be α_i and β_i , dependent on the size and composition of the group. The drift parameter could also be country-specific μ_i , and could be endogenous responding to the country's fiscal policy, labor market institutions etc. Another desirable generalization would be to allow asymmetry around $x_i = 0$, that is, different flow costs of equal undervaluation and overvaluation. These considerations are left out of this first effort for reasons of tractability. We offer some conjectures about their effects, but leave their formal inclusion in the model for future work.

We assume that Z is chosen at each instant to maximize the sum of utilities, or equivalently to minimize

$$Y = \sum_{i=1}^{n} x_i^2 = \sum_{i=1}^{n} (X_i - Z)^2.$$
(4)

Therefore

$$Z = \frac{1}{n} \sum_{i=1}^{n} X_i = \arg\min_{z} \sum_{i=1}^{n} (X_i - z)^2.$$
 (5)

Then

$$dx_i = dX_i - dZ$$

= $-\mu (X_i - Z) dt + \sigma dw_i - \frac{\sigma}{n} \sum_{j=1}^n dw_j$

Note that when the common policy is set optimally, the common shock dw_c cancels out.

The resulting minimized Y serves as the state variable for our problem. In Appendix A we show that it follows the diffusion process

$$dY = \left[(n-1) \,\sigma^2 - 2 \,\mu \, Y \,\right] \, dt + 2 \,\sigma \, Y^{1/2} \, dW \,, \tag{6}$$

where W is a standard Wiener process. In Appendix B we describe how the problem changes if there were no union-wide policy, i.e. if Z = 0, the result is quite intuitive: without a unionwide policy the problem is equivalent to one with the law of motion of one more country but with the same sum of the α 's.

If some or all of the x_i that are left uncorrected by the common monetary policy grow too large in magnitude and make the u_i sufficiently negative, it may be desirable to abandon the euro. We begin with the case where this is a collective decision. At a cost Φ , all countries switch to having separate currencies. They lose the α , but assuming ideal conduct of monetary policy by their separate central banks, they get $u_i = 0$ for ever after. If this happens, it is difficult to imagine successful launch of another such project in any foreseeable horizon, so we assume this step to be essentially irreversible.

Write U for the sum of the u_i , we have from (3) and (4),

$$U = n \alpha - \frac{1}{2} \beta Y.$$
⁽⁷⁾

The optimal collective policy is to choose a state-dependent stopping rule, i.e. a stopping time τ , to maximize

$$V(Y) = \min_{\tau} \mathbb{E} \left[\int_0^{\tau} U(Y(t)) e^{-rt} dt - e^{-r\tau} \Phi \right] \quad Y(0) = Y \left] .$$
 (8)

We interpret the problem of the collective as follows. We assume that transfers are available among members countries –so that we use the sum of the utilities as objective function– and that they can commit to follow the stopping rule decided by the collective for the abandoning of the union. The closest analogy with the Eurozone would be a fiscal pact between the country members and the joint issuance of eurobonds. We briefly explore in other sections the implications for lack of commitment.

The solution follows the standard process of dynamic programming or the theory of real options, for example Karlin and Taylor (1981) chapter 15 or, Dixit and Pindyck (1994). There is a threshold \overline{Y} such that no action is taken while $Y < \overline{Y}$, but the euro is abandoned when Y reaches \overline{Y} (or is abandoned immediately if $Y > \overline{Y}$ at t = 0).¹ In the range of inaction, the function V now satisfies the (Bellman) ordinary differential equation

$$\frac{1}{2} \left(2\,\sigma\,Y^{1/2} \right)^2 \,V''(Y) + \left[n\,\sigma^2 - 2\,\mu\,Y \right] \,V'(Y) - r\,\,V(Y) + \left[n\,\alpha - \frac{1}{2}\,\beta\,\,Y \right] = 0\,,$$

or

$$2\sigma^{2}Y V''(Y) + [(n-1)\sigma^{2} - 2\mu Y] V'(Y) - r V(Y) + [n\alpha - \frac{1}{2}\beta Y] = 0.$$
(9)

At the abandonment threshold \overline{Y} the value matching and smooth pasting conditions are satisfied:

$$V(\overline{Y}) = -\Phi, \qquad V'(\overline{Y}) = 0.$$
(10)

The use of the sum of the squares of deviation as state variable for a symmetric control problem follows the analysis in Alvarez and Lippi (2012) of price setting for multi-product

¹ Alvarez and Lippi (2012) used a verification argument to formally establish that this is indeed the form of the inaction of control sets. A straightforward modification of the argument can be used to establish the same property for the problem at hand.

firms.² The fact that the threshold \overline{Y} is the sum of the squares of individual member country deviations from the ideal implies that abandonment is triggered when a few countries suffer misalignments of large magnitude or when a smaller number of countries suffer misalignments of smaller magnitude.³ However, the size of misalignments for few countries has to be less than disproportionately large relative to their number, because of the squaring. To illustrate this, let \overline{x}_k denote the deviation that would trigger abandonment when each of k of the n member countries reaches it while the remaining (n - k) stay at the ideal. Then

$$\overline{Y} = k \ (\overline{x}_k)^2$$

so for example

$$(\overline{x}_1)^2 = 4 \ (\overline{x}_4)^2 \quad \text{or} \quad \overline{x}_1 = 2 \ \overline{x}_4$$

Although symmetry is a serious restriction in the above analysis and calculations, the outcome suggests a conjecture about more general cases. If countries differ in their parameters β_i , μ_i and σ_i , we conjecture that the region of inaction is approximate ellipsoidal. Its axes along the individual country dimensions *i* (which tell us how large a misalignment in this country by itself will trigger abandonment) will depend on these parameters. A country with higher μ_i will have a larger axis, i.e. a higher threshold justifying abandonment, because the misalignment is more likely to get corrected faster over time. A country with a higher σ_i will have a larger option value of waiting, but as we will see in Section 4.1 below, this may or may not translate into a higher option-inclusive threshold. A country with lower β_i will have a higher threshold, because it would take a larger misalignment for the flow benefit of this country to become sufficiently negative. Of course all these are only conjectures awaiting proof or disproof. The α_i are added up in the constant term, so in the collective decision the individual countries' α_i .

We finish this section with a comment on the special case of n = 2 countries where, due to the common union policy Z, the flow objective function becomes linear on $Y = (X_1 - X_2)^2$, as derived in Appendix C. This simple characterization allows to examine the role of heterogeneity of α 's, σ 's and β 's across the two countries on the value of \overline{Y} . First,

²There are several formal differences between the problems. First, the process for the deviations x_i in this paper features mean reversion. Second, the objective function has a positive constant, which change some of the comparative statics, such as the sensitivity to r of the threshold. Third, this is not a recurrent problem, the problem ends after the break-up of the union. Finally, a small difference is the presence of the common shock and the union-wide policy Z.

³If some misalignments are positive, others must be negative, because the x_i always sum to zero.

obviously the problem can be written in terms of the sum of the $\alpha's$. Second, and more subtly, the problem for the collective with heterogeneity can be written as the one with homogeneity but replacing the mean of the σ^2 's instead of common value and the *harmonic* mean of the β 's instead of the common value, as shown in Appendix C. Thus dispersion on $\alpha's$ and σ 's is immaterial for \overline{Y} while adding dispersion in β 's while keeping its sum constant decreases \overline{Y} -since we show below that the threshold is decreasing in the common value of β . This effect comes from the fact that Z is tailored to respond more to the values of the countries with higher value of β 's. We conjecture that a similar effect will survive to the general case of $n \geq 2$.

3 Some illustrative numerical solutions

As in Alvarez and Lippi (2012), the equation can be solved by assuming a power series expansion

$$V(Y) = \sum_{m=0}^{\infty} c_m Y^m \tag{11}$$

and substituting into the equation (9). The details are in the Appendix D. Starting with an arbitrary c_0 , the remaining coefficients can be calculated recursively. The c_0 and \overline{Y} are then found using the value matching and smooth pasting conditions.

The equation can also be solved numerically by converting it into a finite difference equation. We tried both methods; fortunately they yield the same outcomes within small numerical errors.

We begin with solutions for a few values of the parameters that are artificial but serve to give some general intuitions and lead to some analytical work; then we turn to solutions for parameter values drawn from empirical literature.

Let $\alpha = 1$ and $\beta = 2$. These are normalizations amounting to choice of the units in which V and x (or equivalently time) are measured; thus each country's flow benefit from being in the Eurozone with an ideally aligned real exchange rate is taken to equal 1 (u = 1when x = 0), and the departure from the ideal real exchange rate that annihilates this gain is also set equal to 1 (u = 0 when x = 1). We take the interest rate to be 5% per year, so r = 0.05. The lump sum cost of abandonment is set at $\Phi = 100$. Therefore if there were no convergence and no uncertainty (i.e. if $\mu = 0$ and $\sigma = 0$), the Eurozone would be abandoned when U = -5, that is, if each country's flow benefit fell to -1, so it was losing relative to being outside as much as it would gain under ideal conditions. That corresponds to the

	σ				
μ	0.0	0.2	0.3		
0.0	10.00	12.85	13.58		
0.0125	15.00	15.00	15.00		
0.0250	20.00	18.57	17.32		

Table 1: Abandonment threshold \overline{Y}

threshold $\overline{Y} = 10$. This should be taken as a basis for comparison of the results when μ and σ differ from zero. Table 1 shows the abandonment threshold for various values of μ and σ .

Figure 1 illustrates the graph of the value function for $\mu = 0.025$ and $\sigma = 0.3$. Note that the rising portion to the right is only a formal continuation of the mathematical solution; it is not economically relevant as the abandonment threshold is at the point where the function reaches its minimum.

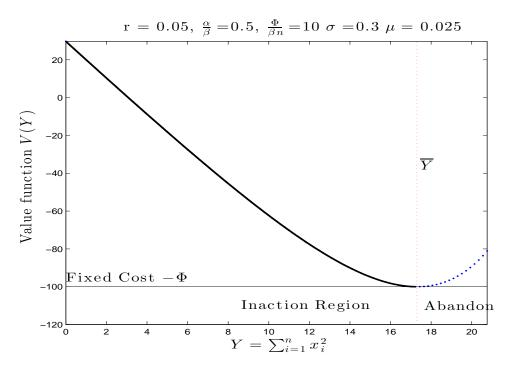


Figure 1: Graph of V(Y) for illustrative parameter values.

4 Analysis of optimal threshold \overline{Y}

In this section we analyze the behavior of the threshold \overline{Y} as functions of the parameters of the problem.

4.1 Comparison with now-or-never choice

In Table 1, for $\mu = 0$ the threshold \overline{Y} increases as σ increases; this conforms with the usual intuition that the option to wait is more valuable when there is more uncertainty. However, when $\mu = 0.0125$ the threshold stays the same, and when $\mu = 0.025$ the threshold decreases as σ increases. This is surprising at first sight as it goes against that intuition and the analysis of most real option problem –see for example the cases analyzed in Dixit and Pindyck (1994) and Stokey (2008). However, the threshold in this table is the overall result of two distinct effects of uncertainty: one on the threshold that would be optimal if the only choice available were either to abandon right away or to stay in for ever, and the other the additional effect of the availability of the option to wait and postpone the decision. To isolate these two effects, we compute the value of Y(0) that will leave the collective indifferent between abandon now or staying it forever, and refer to it as \hat{Y} . While the thought experiment behind \hat{Y} is forward looking, by definition it does not include the option value of waiting. An expression for \hat{Y} is easy to calculate; see Appendix E for the details. The result is

$$\widehat{Y} = \max\left\{\frac{2\left(2\mu + r\right)}{r\,\beta} \left[r\,\Phi + n\,\alpha\right] - \frac{\left(n-1\right)\sigma^2}{r}\,,\,0\right\}.\tag{12}$$

This is a decreasing function of σ , as long as $\hat{Y} > 0$. That makes intuitive sense: if σ is larger, there is a bigger probability of drifting into a range of high Y and large flow losses. In the now-or-never decision, if one does not abandon now, one is stuck with this risk for ever after. Therefore it is better to abandon at a lower Y(0). For σ large enough there is no value of Y for which the collective is indifferent, and hence $\hat{Y} = 0$. Likewise it is an increasing function of μ , since for higher values the collective misalignments are expected to decline exponentially at a higher rate, making it less desirable to pay the up-front cost of abandonment.

Table 2 shows the comparisons between the overall or option-inclusive threshold \overline{Y} and the now-or-never threshold \widehat{Y} . In each cell the option-inclusive threshold is listed first, from that is subtracted the now-or-never threshold, and the pure option value effect is the result, shown to the right of the = sign. All calculations are for the same parameters as used above: $n = 5, \alpha = 1, \beta = 2, r = 0.05, \Phi = 100.$

	σ					
μ	0.0	0.2	0.3			
-						
			13.58 - 2.80 = 10.78			
0.0125	15.00 - 15.00 = 0.00	15.00 - 11.80 = 3.20	15.00 - 7.80 = 7.20			
0.0250	20.00 - 20.00 = 0.00	18.57 - 16.80 = 1.77	17.32 - 12.80 = 4.52			

Table 2: Option-inclusive versus now-or-never thresholds: $\overline{Y} - \widehat{Y}$

For any given μ , the pure option effect is increasing in σ , confirming the usual intuition. For $\mu = 0$, the pure option effect increases so rapidly with σ that the total threshold also increases. This also makes sense: if μ is small, convergence is not going to be of much help to reduce the flow costs of misalignment over time. Therefore there is high value of waiting to see if a random fluctuation moves the economy in the right direction, that is, a high option value. For $\mu > 0.0125$, the option effect is not strong enough to offset the negative effect of σ on the now-or-never threshold, so the total threshold decreases as σ increases. When $\mu = 0.0125$ the total threshold \overline{Y} is independent of σ . We follow this up with some analytical work in Section 4.2, and find that such is indeed the case when $r = (n-1) \mu$. (In the above work, we have r = 0.05 and n = 5, so the equality holds when $\mu = 0.0125$.)

4.2 Comparative Static of \overline{Y}

In this section we explore how the threshold \overline{Y} depend on the six parameters of the collective problem $n, \alpha, \beta, \Phi, r, \mu$ and σ^2 . In particular, i) we show that the six parameters determined \overline{Y} can be combined into four, ii) we give a closed form expression for \overline{Y} for small r/σ^2 and μ/σ^2 , iii) we characterize the surprising comparative static of \overline{Y} with respect σ^2 , and finally iv) we characterize the remaining intuitive comparative static of \overline{Y} with respect to α, β, Φ, μ and r.

First we develop three homogeneity properties that implies that only four parameters matters for \overline{Y} . Inspecting the objective function it is immediate to see that it is homogeneous of degree one in (α, β, Φ) , and hence the optimal threshold \overline{Y} is homogenous of degree zero (and for the same reasons so is the threshold \widehat{Y}). Thus \overline{Y} can be written as a function of the ratios $(\alpha/\beta, \Phi/\beta)$. Second, fixing r, μ, σ, β the threshold depends only on $\Phi + \alpha n/r$, the sum of the fixed cost an the present value of the flow benefit of belonging to the union which is lost at abandonment. This is quite intuitive since breaking up the union imposes both cost, and hence its composition is unimportant. Formally for each path we can rewrite the objective function in equation (8) as:

$$\int_0^\tau \left[n\alpha - \frac{\beta}{2} Y(t) \right] e^{-rt} dt - e^{-r\tau} \Phi = \frac{n\alpha}{r} - e^{-r\tau} \left[\frac{n\alpha}{r} + \Phi \right] - \int_0^\tau e^{-rt} \frac{\beta}{2} Y(t) dt$$

and hence \overline{Y} (and for the same reason \widehat{Y}) depend only $\Phi + n \alpha/r$. Third, the threshold is independent on the units at which time is measured, so if $r, \mu, \sigma^2, \alpha, \beta$ are multiplied by a positive constant λ then \overline{Y} remains the same. Setting $\lambda = 1/r$ we can write that the threshold is a function:

$$\overline{Y} = \varphi \left(n \,, \, \frac{r\Phi}{\beta} + \frac{\alpha}{\beta} n \,, \frac{\mu}{r} \,, \, \frac{\sigma^2}{r} \right) \,. \tag{13}$$

Second, for small values of μ/σ^2 and r/σ^2 , we have the following analytical approximation for the value of \overline{Y} :

$$\bar{Y} \approx 2\frac{n+1}{n-1}\left(\frac{n\,\alpha\,+\,r\,\Phi}{\beta}\right) + 16\frac{n+1}{(n+3)(n-1)}\left(\frac{\alpha}{\beta}\right)^2 \left[\frac{(n-1)\mu-r}{\sigma^2}\right] \,. \tag{14}$$

This approximation is developed in Section G where we study the undiscounted problem (i.e. r = 0) and use it to evaluate a Taylor expansion of the general solution of \overline{Y} around r = 0 and $\mu = 0$. The approximation in equation (14) depends on four parameters as indicated in equation (13), but being an approximation it satisfies the exact form of equation (13) only for $r/\sigma^2 = \mu\sigma^2 = 0$. Moreover the approximation in equation (14) confirms that the pattern displayed in Table 1 for particular the parameter values of that table: it shows that \overline{Y} is increasing in σ when $(n-1)\mu < r$, decreasing in σ if $(n-1)\mu > r$, and independent of σ when $\mu(n-1) = r$.

Third, we explore in the general case the behavior of \overline{Y} with respect to σ^2 . Consistently with the approximation for small values of r/σ^2 and μ/σ^2 and the numerical results of Table 1 we show that whenever $r = (n-1) \mu$ the partial derivative of \overline{Y} with respect to σ is zero. The proof of this result can be found in Appendix I, and its logic is as follows. The solution to the collective decision problem is given by the value matching and smooth pasting conditions (10). They implicitly define the threshold \overline{Y} and the coefficient c_0 in the power series solution (11) to the differential equation (9) as a function of all parameters. We obtain the desired result by totally differentiating these equations and solving for the changes in \overline{Y} and c_0 with respect to σ^2 .

An intuitive explanation of the result for the derivative of \overline{Y} with respect to σ^2 can be obtained by considering two extreme cases. The first is the standard case of $\mu = 0$, where the threshold is increasing in volatility⁴. The explanation in this case is that if one where to keep

⁴See Dixit (1991) for a proof in a closely related problem.

the threshold *constant* in the face of higher volatility σ , the value function will increase, at least for values Y lower but close to \overline{Y} thus implying a higher value of the optimal threshold. To see why the value function increases with σ consider the case where $Y = \overline{Y}$: note that if after a shock $Y > \overline{Y}$ the union is abandoned and the payoff is the same as in the case with lover volatility, but if after a shock $Y < \overline{Y}$ then with higher volatility the process Y lands at lower values which correspond to higher flow payments for the union, thus increasing the level of the value function. A second extreme is the one of $\mu \to \infty$ which in discrete time corresponds to an i.i.d. process for x_i and thus for Y. In this case, the current position of Y has no effect on the value of Y in the subsequent period and thus higher volatility only decreases the value function since the flow payment is convex in the deviations x_i (see Appendix J for a formal analysis of the iid case). Thus in general there are two effects of the volatility σ into \overline{Y} . The first effect is the value of waiting to see if things improve, which tends to make \overline{Y} increasing in σ^2 . The second effect comes from the assumption that the cost of deviation are convex (i.e. $\beta > 0$), and thus the cost of continuing for ever increases when volatility increases. Therefore the now-or-never threshold decreases as volatility increases. This effect tends to make \overline{Y} decreasing in σ^2 . When μ is large, the high mean reversion reduces the effect of waiting for the shock to reverse. Therefore the option value effect on the optimal threshold becomes less important. Putting these together, as μ increases the threshold \overline{Y} goes from being an increasing to a decreasing function of the volatility σ^2 . The precise dividing line, namely $\mu = r/(n-1)$, must of course be calculated out and cannot be guessed by intuition alone.

Forth, we show five comparative static results of the optimal threshold \overline{Y} with respect to its determinants:

- 1. \overline{Y} is (weakly) increasing in α ,
- 2. \overline{Y} is (weakly) decreasing in β ,
- 3. \overline{Y} is (weakly) decreasing in Φ ,
- 4. \overline{Y} is (weakly) increasing in μ , and
- 5. \overline{Y} is (weakly) increasing in r for α small enough.

The proof of these results are in Appendix F. Note that these results hold for the approximation in equation (14). The first forth results are straightforward. Since α is the constant flow benefit of staying in the union and Φ the fixed cost of abandoning the union, it is intuitive that larger misalignments are tolerated, as stated in 1 and 3. Since β measures the cost of a given misalignment, it is intuitive that a smaller one is tolerated, as stated in 2. Since higher μ implies that costly mis-alignments self-correct at a faster rate, then it is intuitive that higher ones are tolerated, as stated in 4. Finally, when α is small the expected discounted future flow benefits close to the optimal threshold are negative, and thus a higher discount rate makes them less important.

5 A calibrated example

Now we switch from parameter values that are useful for illustrating general conceptual points to ones that are guided by both empirical research and stylized versions of existing models that can be mapped into our simple framework. First we give a brief discussion of the motivation for our choice of benchmark parameters values (for more details see Appendix K, then we review the variables which we used to measure the extent of the option value, and finally we present several graphs with measures of the option value.

We interpret x to be a misalignment of real exchange rates that can – and should – be "corrected" by an appropriate monetary policy. We measure x as deviation from PPP across countries, for which there is a large empirical literature establishing that such deviations are large and very persistent. The one year standard deviation of changes in real exchange rates is between 6% and 10% for developed countries. The half-life of relative PPP deviations is at least between 3-5 years across countries, but the estimates are very imprecise, so much larger half lives are hard to distinguish statistically. Using the formula for variance of yearly changes, namely $\sigma^2 (1 - e^{-\mu}) / \mu$, and for the half-life, $\log(2)/\mu$, we set our baseline parameters to $\sigma = 0.08$ and $\mu = 0.1$.

We measure the parameters Φ/n and α as a fraction of a country GDP. For the flow benefit α we include two types of considerations: the gains from the increased trade as well as the reduction in transaction cost. Based on this consideration we set $\alpha = 0.02$, with about a quarter of this is due to cost reductions and the rest comes from the increase in trade.

For the value of Φ we rely on the recent experience of countries banking/currency/debt crises. We identify Φ as the cost resulting from re-introducing a new currency, and most importantly dealing with the likely defaults and disruption into the financial and payment system that this may cause. We set $\Phi/n = 0.2$.

Finally we discuss the parameter β , the sensitivity to square deviation of x_i . This is an important parameter which requires a fully specified model to have a clear interpretation. Regretfully, specifying a dynamic model for the determination of x_i which will be helpful for the measurement of the misalignment and its welfare consequences – i.e. β – and be able

to solve for optimal threshold goes beyond the scope of this paper. Instead we motivate our choice of β with a simple static model, with tradable and non-tradable goods, and factor freely moving between the sector producing the tradable goods. As often used in the sticky price literature, we consider the deviation from PPP as if they were an equivalent tax or "wedge", so we compute the consumption equivalent variation in consumption that will make the country indifferent between the undistorted allocation, which corresponds to a value of x = 0 and the one with relative price e^x . In the case of two symmetric goods (i.e. domestic and foreign) with constant elasticity of substitution η and a share of tradable goods ϵ it gives $\beta = \epsilon \eta$. Thus, using a tradable share $\epsilon = 0.3$ and an elasticity $\eta = 6$ we obtain $\beta \approx 2$.

As mentioned in Section 2 we use n = 5 for our calculations, dividing the Eurozone in 5 regions of approximately the same size, as required by our model. We use the transformation $(Y/n)^{1/2}$ to express thresholds \overline{Y} and \hat{Y} in units of deviation of x for a typical country. Since $Y = \sum_i x_i^2$ and each x_i is country's i real exchange rate, i.e. its deviation from PPP, then the transformation $(Y/n)^{1/2}$ expresses Y into units of a typical country deviation from PPP, which is exact if all the deviations are of equal absolute value across countries. Hence the units of this transformation of Y can be thought as cumulative inflation differentials for a typical country. Alternatively, if all the misalignment were to be concentrated in one country, we can express it in units of x as $Y^{1/2}$, which relative to our previous measure is $n^{1/2}$ times larger. As a reference, these values can be compared with the benchmark values for the standard deviation of either the yearly innovations in x, which is $\sigma = 0.08$, or the unconditional standard deviation, which equals $\sigma/\sqrt{2\mu} \approx 0.18$.

We normalize 1 to be the annual GDP of each of the *n* symmetric countries if they were to abandon the union; therefore the GDP of the whole area is simply *n*. Thus, $\alpha = 0.02$ has the interpretation of an annual flow benefit of belonging to the union of 2% of the annual GDP for each country. Φ is the break-up cost for the whole area, so that Φ/n has the units of fixed cost as percentage of each country GDP. For instance, $\Phi = 0.20 \times 5 = 1$ for n = 5means that the break-up cost is equivalent to a one-time reduction of 20% of each country GDP for a period of a year. Finally, if country's *i* has a misalignment of x_i during a year, then its welfare decreases by $\frac{1}{2}\beta x_i^2$ measured in country's *i* equivalent annual GDP units. For instance, for $\beta = 2$ if a country has $x_i^2 = 0.05^2$ for a whole year, its welfare decreases by one quarter of one percent of annual GDP.

Finally, consider the gain from using the optimal policy instead of the now-or-never policy. Let $V_E(Y)$ denote the discounted present value of starting at Y and continuing the union for ever after. An expression for this is derived in Appendix E in equation (A-9). The

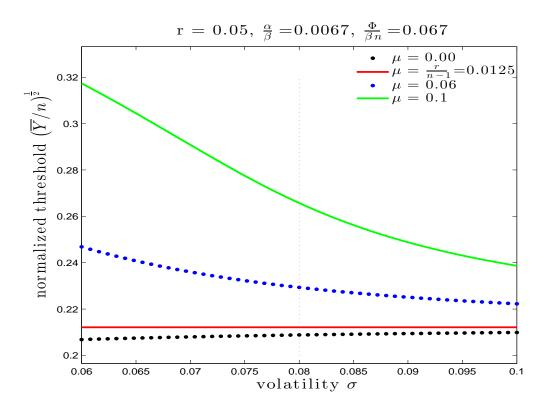


Figure 2: Normalized optimal threshold as function of σ for selected μ .

now-or-never threshold \widehat{Y} is defined there by the equation

$$V_E\left(\widehat{Y}\right) = -\Phi$$

If, starting at \hat{Y} , instead of abandoning immediately, we followed the optimal (optioninclusive) policy with its higher threshold \overline{Y} , the value will be $V(\hat{Y}) > -\Phi$. Therefore $\left(V(\hat{Y}) + \Phi\right)/n$ measures the gain from optimal use of the option to wait: the difference between value of following the optimal policy relative to abandon the union at the point where it is optimal in the now-or-never case. Few remarks are in order. First, dividing the difference in the values by n measures it in units of a typical country GDP. Second, this difference is evaluated at $Y = \hat{Y}$, the value where the union will be indifferent between continuing or not if following a policy where abandonment is decided now or never. Finally, this measure of the option value has the interpretation of a once-and-for-all benefit as fraction of the typical country GDP, to be distinguished from a flow benefit to be enjoyed at perpetuity.

We start with Figure 2 which contains four lines: each of them corresponds to a different value of μ for which we display the level of the (normalized) optimal threshold \overline{Y} as a function of σ . We use this figure to illustrate three points. The first one is the comparative static result

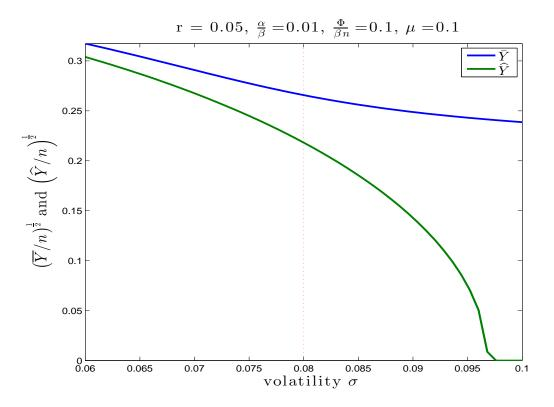


Figure 3: Normalized thresholds as function of σ .

for \overline{Y} with respect to σ . As explained in Section 4.1 this figure illustrates that the behaviour of \overline{Y} as function of σ depends on whether $(n-1)\mu \leq r$. The highest line corresponds to our benchmark parameter values, for which $(n-1)\mu > r$ and hence \overline{Y} is decreasing in σ . The lowest one correspond to $\mu = 0$, for which we obtain the standard result that \overline{Y} increases with σ . The second point is the comparative static result with respect to the speed of mean reversion μ . Note that for each σ the value of the threshold is increasing in μ . This is to be both intuitive and in line with the approximate solution displayed in Section 4.1. If the misalignment will correct itself at a faster rate, the collective should be ready to tolerate higher misalignments before abandoning the union. The third point we make with this figure is about the size of the implied corrections on the misalignment in the event of a break-up of the union. For the benchmark values -indicated with a vertical dotted line- the size of the misalignment, which equals the correction at the time of abandoning the union, is large. If the misalignment were equal in the five regions the correction will be about 27%, and if it were concentrated in one region it will be about 60%, i.e. $0.27 \times 5^{1/2}$. As another reference, the level of normalized typical deviation $(\overline{Y}/n)^{1/2}$ is close to the value of the unconditional standard deviation of x. While these values are large they are well inside the historical

examples of observed exchange rate changes after severe banking and currency crises as the ones of Argentina in 2002, of Indonesia, Korea and Thailand in 1997, and of Russia in 1998.

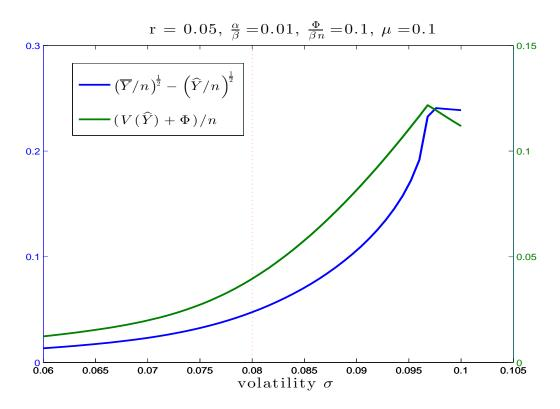


Figure 4: Two measures of the option value as a function of σ .

We use Figure 3 and Figure 4 to assess the size of the option value. Figure 3 displays the normalized optimal and now-or-never thresholds as a function of σ for our benchmark parameter values. As explained in Section 4.1, given our benchmark values: both thresholds are decreasing in σ , the value of \overline{Y} is higher than the one for \widehat{Y} , and its difference is increasing in σ , as long as $\widehat{Y} > 0$. Note also that, for the largest values of σ the value of \widehat{Y} is zero.

Figure 4 displays two measures of the size of the option value. One is the difference between the two thresholds, which is about 6% if all countries have the same size deviation. The last segment of both lines behaves differently, since it corresponds to the cases where $\hat{Y} = 0$. If the deviation were to be concentrated in one of the n = 5 groups (say Spain, Portugal and Ireland), the magnitude of the option value is about 13%, i.e. $0.06 \times 5^{1/2}$. This figure also displays the normalized difference in the value function achieved by following the optimal policy, which at the benchmark parameter values is about 4%.

As shown in Section 4.2 the thresholds \overline{Y} and \widehat{Y} depend only on the ratio $(n \alpha/r + \Phi)/\beta$, and the value function V is homogeneous of degree one in $(n \alpha/r + \Phi, /\beta)$. Figure 5 shows

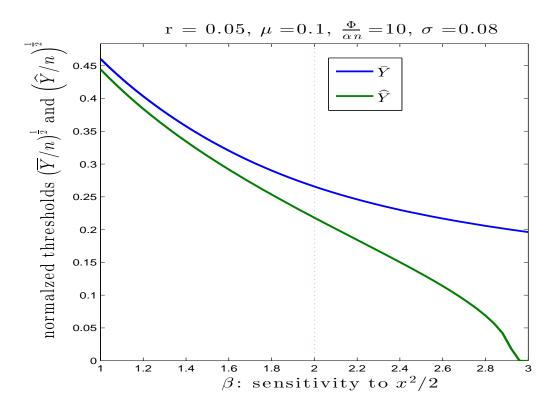


Figure 5: Normalized thresholds as function of β .

how variation on β affects the levels of the normalized thresholds and Figure 6 shows how it affects the two measures of the option value. As expected, if misalignment is more costly, i.e. β is higher, then the thresholds are smaller but the option value is more important. Even for the large range of β in these figures our estimates of the \overline{Y} and of the option value do not seem to change dramatically.

From these numbers it appears that the difference in the thresholds and values corresponding to the now-or-never decision and the truly optimal decision, while significant, is not large. If we still believe in "convergence," we should use a larger μ and/or a smaller σ than our benchmark numbers, and for these the pure option value will be even smaller. The Eurozone will not be making a big mistake if it overlooks the option value and abandons the Euro as soon as the now-or-never threshold is reached.

6 One country's exit decision

The problem we have analyzed so far considered can be thought as the case where there are transfers across countries and commitment on the part of the collective, and hence the relevant criterium is to maximize the sum of the countries' utilities. In that interpretation, only the

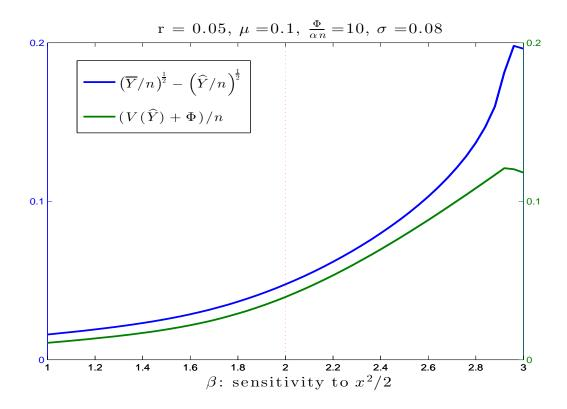


Figure 6: Two measures of the option value as a function of β .

collective state Y matter. Instead if individual member countries can exit by paying lump sum cost, say ϕ , we have a non-cooperative dynamic game. This is even harder to analyze. In this section we shy away from that analysis and simply characterize the incentives of one individual country to abandon the union.

In particular we assume that the collective policy is to set $Z = (1/n) \sum_{i=1}^{n} X_i$ as long as $Y \leq \overline{Y}$ and abandoning the union the first time at which when Y reaches \overline{Y} , and consider the (expected discounted) utility for each of the country's members when this policy is followed. We inquire for which values of ϕ would an individual country find it optimal not to deviate from the policy followed by the collective. We find that $\phi \geq \Phi/n$, and that while for all the numerical examples the inequality is strict, the differences are not that large.

The flow benefit of country i is

$$u(y_i) = \alpha - \frac{1}{2}\beta y_i \tag{15}$$

where

$$y_i = (X_i - Z)^2$$
, and $Y = \sum_{i=1}^n y_i$. (16)

Neglecting the individual country's subindex to simplify the notation, Appendix H shows that $y \leq (n-1)/n Y$ and that

$$dy = \left[\sigma^2 \frac{n-1}{n} - 2\mu y\right] dt + 2\sigma \sqrt{y \frac{n-1}{n}} dw_y \text{ with } \mathbb{E}\left[dy \, dY\right] = 4\sigma^2 y \, dt \quad (17)$$

and with $E[dw_y dw] = [y/Y n/(n-1)]^{1/2} dt$. In the case of no transfers we define the present discounted value of a country belonging to the union when the country's state is y and the collective state is Y as

$$v(Y, y) = \mathbf{E} \left[\int_0^\tau u(y(t)) e^{-rt} dt - e^{-r\tau} \frac{\Phi}{n} \quad \middle| \quad Y(0) = Y, \ y(0) = y \right]$$

where τ is the first time that Y reaches \overline{Y} . Note that for all $\{y_i\}$ and Y satisfying (16) we have:

$$\sum_{i=1}^{n} v\left(Y, \, y_i\right) = V\left(Y\right)$$

Given \overline{Y} the function v solves the following partial differencial equation:

$$\begin{split} rv(Y, y) &= \alpha - \frac{\beta}{2}y + \left[\sigma^2 (n-1)/n - 2\,\mu y\right] \frac{\partial v(y, Y)}{\partial y} + \left[\sigma^2 (n-1) - 2\,\mu Y\right] \frac{\partial v(y, Y)}{\partial Y} \\ &+ 2\,\sigma^2 y \, \frac{\partial v(y, Y)}{\partial y^2} + 4\,\sigma^2 y \, \frac{\partial v(y, Y)}{\partial y \partial Y} + 2\,\sigma^2 Y \, \frac{\partial v(y, Y)}{\partial Y^2} \end{split}$$

for all $0 \le Y \le \overline{Y}$ and $0 \le y \le \frac{n-1}{n}Y$. Since the union is dissolved when $Y = \overline{Y}$ we have the following boundary condition:

$$v\left(\overline{Y}, y\right) = -\Phi/n \text{ for all } 0 \le y \le \overline{Y}.$$

Given the symmetry of the different countries we have that when they all have the same misalignment, they values are the same, which gives the following relationship between the two functions: n v (Y, Y/n) = V(Y) for all $0 \le Y \le \overline{Y}$.

Now consider a state such that the collective is indifferent between abandoning the euro or not, so $Y = \overline{Y}$ and where n - 1 countries have identical small deviations, and one country has its largest possible deviation $y = Y(n-1)/n = \overline{Y}(n-1)/n$.

Indeed $\min_{y,Y} v(Y, y) \leq -\Phi/n$. To see why, note that $v(Y, Y\frac{n-1}{n}) < v(Y, Y\frac{1}{n})$ for all $Y < \overline{Y}$, which follows because the flow return function used to construct v(Y, y) is strictly decreasing in y, and because the Markov process for y is monotone. Then since $v(Y, \frac{Y}{n}) = V(Y)/n$ for all $0 \leq Y \leq \overline{Y}$, and $V(\overline{Y}) = -\Phi/n$, we obtained the desired result for $n \geq 3$. Thus if an individual country can decide to leave paying 1/n of the fixed cost for the entire

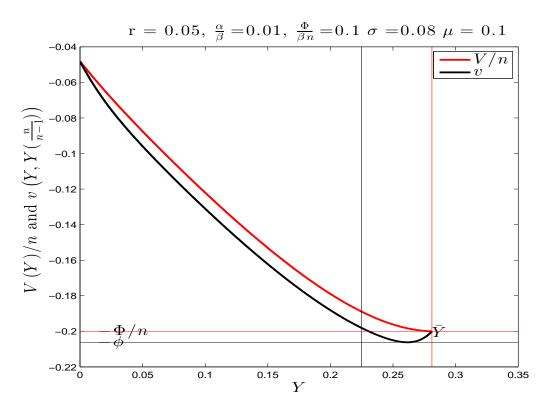


Figure 7: One country exit decision: V/n vs v and Φ/n vs. ϕ

union, the union-wide policy may not be proof against individual deviations. While this theoretical argument establishes only a weak inequality, we conjecture, and have verified for all the numerical examples that the inequality is strict for $n \geq 3$. This result is intuitive, since when $y = \overline{Y} (n-1)/n$ the misalignment of the whole union is largest in one country, and the remaining n-1 countries have the same misalignment -recall that the sum of the level of the misalignments is zero. If n = 2, then both countries deviation will be the same, equal to the average in size but of opposite signs, and thus they will stay in the union. If $n \geq 3$ the misalignment is largest for the deviant country, and since \overline{Y} makes the collective indifferent, it must make the deviant country prefer to abandon the union. We can use $v(\cdot)$ to to define ϕ as the smallest sum of the the fixed cost and present value of flow benefit of staying in the union for which an individual deviation so that the optimal union policy can be sustained. This can be obtained as

$$\phi = -\min\{v(y,Y) : 0 \le y \le n/(n-1)Y, \ 0 \le Y \le \overline{Y}\},\$$

which, as we explained above, satisfies $\phi \ge \Phi/n$. The interpretation of ϕ in the case in which it is larger than Φ/n is that a deviant country that exit by itself will have to pay a cost higher than the pro-rata of the fixed cost for the collective; this difference may be interpreted as a penalty that the collective can apply to the deviant country, or as an extra negative signal to investors.⁵ To summarize, if there are no transfers, $\phi = \Phi/n$ for n = 2 an individual country will not deviate from the collective policy, while if $n \ge 3$ it requires $\phi \ge \Phi/n$ for an individual country not to deviate from the collective policy. Figure 7 illustrates this property by plotting v(Y, Y(n-1)/n) and V(Y)/n for the benchmark parameter values.

In Appendix M we adapt the numerical approximation of Kushner and Dupuis (2001) to solve the v and compute ϕ . In Table 3 we report ϕ for different configurations of parameters, around the benchmark parameter values described above. In particular, for each configuration of parameter values we ϕ relative to the the pro-rata of the fixed cost for the union Φ/n .

$rac{\Phi}{n} \phi$	$\begin{array}{c} 0.10\\ 0.103\end{array}$	$0.15 \\ 0.155$	0.20 0.206	$0.25 \\ 0.258$	0.30 0.311
$eta \phi$	1.0 0.230	$1.5 \\ 0.212$	2 0.206	$2.5 \\ 0.204$	$3.0 \\ 0.203$
$\sigma \phi$	0.06 0.223	$0.07 \\ 0.211$	0.08 0.206	0.09 0.204	$0.10 \\ 0.203$

Table 3: Minimum fixed cost to deter individual country's exit: ϕ

Benchmark parameter values: r = 0.05, n = 5, $\alpha = 0.02$, $\beta = 2$, $\mu = 0.1$, $\sigma = 0.08$, and $\Phi = 1.0$, so $\frac{\Phi}{n} = 0.2$. Each panel of two rows display the comparative static of ϕ with respect to the parameter Φ , β , and σ . The middle column correspond to the benchmark parameter values.

From Table 3 we conclude that the extra fixed cost necessary to deter one country exit are relatively small. For the benchmark case this cost is 0.206 of GDP versus a pro-rata fixed cost of $\Phi/n = 0.20$ of each country GDP, so the difference is about half a percent of yearly GDP. Looking across the relative wide range of parameters from Table 3, the largest value of the extra cost is about 3 percent of yearly GDP, which corresponds to the case of β , the sensitivity of flow utility to the size of the misalignment, equal to half of the benchmark value (i.e. $\beta = 1$).

⁵Developing the setup to make the interpretations precise is beyond the scope of the present paper.

7 Plans for continuing work

The content and style of the above should make it amply clear that it is merely an interim report on work in its initial stages. We have thought it useful to make it available in this tentative and incomplete state because of the topical interest and importance of the issue. Our plans for continuing work include the following:

7.1 Asymmetric countries

Countries in the Eurozone are highly asymmetric. We assumed symmetry of the underlying structure (although not of course of the actual realizations of random shocks) purely for reasons of tractability. Based on the results, we could offer some conjectures about the more general asymmetric problem. But it remains important to attempt the extension to the asymmetric situation, where the state variable will have to be a vector \mathbf{x} with the components x_i , and the Bellman equation will be a partial differential equation.

7.2 Forced exit of one country

We considered a collective decision to abandon the euro completely, and one country's exit decision paying its own cost. There remains another possibility, namely that member countries that are benefitting from the euro may force the exit of a badly misaligned country, paying its exit cost.

7.3 Externalities

In the model we assumed that each country i's flow utility u_i depends only on its own exchange rate misalignment x_i . In reality there can be externalities; misalignment in one country can affect other countries' flow utilities, probably negatively. Among the new possibilities this raises is an alternative form of one country's exit: other countries may find it in their interest to expel a severely misaligned country, even if this requires them to bear its exit cost. Using such a model we can compare the threshold at which such expulsion would occur to that at which the misaligned country would choose to exit voluntarily. However, a good model requires detailed understanding of the nature of such externalities, and that requires prior study in a different model of international macroeconomics.

Most of the time we worked with a fixed membership x_i , so a possible dependence of the parameters a_i and the abandonment cost L on the size and composition of the membership was irrelevant. But the model of voluntary exit in Section 6 assumed constant returns to

scale. This assumption is probably not valid, but the nature of these exit costs seems poorly understood, so it is difficult to find a clearly more realistic alternative.

7.4 Political economy and market dynamics

We have focused on the optimal decision to abandon the Euro, which roughly corresponds to what is called the "orderly" dissolution or exit in public policy discussions of the issue. But alternative scenarios are conceivable and even likely. Our formulation of the private sector behavior completely neglects the role of expectations, i.e. the law of motion of x_i is taken to be independent of when abandonment occurs. Properly incorporating expectations likely will imply that market dynamics generate bank or currency runs and lead to forced exit, similar to the models of speculative attacks and currency crises, such as in Krugman (1979). Or the decision may be orderly but based on political considerations that override economic calculations of costs and benefits. These possibilities present interesting modeling opportunities but they are beyond the scope of this paper.

More generally, we have assumed optimality of policy both before and after a break-up. That is, we have assumed that in the Eurozone the European Central Bank acts perfectly to cancel the common shock (see Section 2), and that after a break-up an individual country's central bank will act perfectly to offset the deviation from PPP (so $x_i \equiv 0$). In reality monetary policy is not so perfectly conducted; indeed Mussa (1986) finds that real exchange rates tend to be more volatile when nominal exchange rates are floating. However, modeling imperfections of policy in a convincing way is difficult and beyond what we can accomplish here.⁶

7.5 More general game formulation

Our analysis of one country's exit decision assumed that the other countries would stay in. A proper game formulation will allow rational look-ahead about others' exits and their implications for this country's utility function. However, that seems intractable for now. Perhaps a discrete two- or three-stage model may prove solvable.

⁶On the theoretical side, there is a vast literature on open economy model with sticky wages and or prices that features tractable models where coordination of monetary policy can be analyzed. See, for example, Obstfeld and Rogoff (2000), Corsetti and Pesenti (2001) and Benigno and Benigno (2003). This literature typically finds either no gains from coordinating monetary policy or small losses.

8 Concluding comments

Even though our model is starkly simplified, for a welfare maximizing union and using in reduced form representation of the private sector behavior, we argue that it has produced some interesting and potentially useful insights. It shows how a collective decision to abandon the euro can be optimal when a few countries suffer large misalignments or many countries suffer smaller misalignments. We find that for parameter values in the range consistent with macro-economic studies there is a non negligible but nevertheless small option value. It shows how one country's exit decision can differ from the collective decision. And at a more general level, it deepens our intuition about the effect of uncertainty on action thresholds, by emphasizing the separate effects on the threshold that would apply to a now-or-never decision and the pure option value effect. While this is a useful start, further work guided by more detailed features of the reality of the Eurozone context remains important. An actual collapse of the euro may occur and make this application redundant any day, but the general issues and methods will retain their usefulness.

References

- Alvarez, Fernando and Francesco. Lippi. 2012. "Price setting with menu cost for multiproduct firms." Tech. Rep. 17923, NBER WP.
- Andrade, Gregor and Steven N. Kaplan. 1998. "How Costly Is Financial (Not Economic) Distress? Evidence from Highly Leveraged Transactions That Became Distressed." The Journal of Finance 53 (5):pp. 1443–1493.
- Benigno, Gianluca and Pierpaolo Benigno. 2003. "Price Stability in Open Economies." The Review of Economic Studies 70 (4):pp. 743–764.
- Cecchetti, S.G., N.C. Mark, and R.J. Sonora. 2002. "Price Index Convergence Among United States Cities"." *International Economic Review* 43 (4):1081–1099.
- Chevalier-Roignant, Benoît and Lenos Trigeorgis. 2012. Competitive Strategy: Options and Games. Cambridge, MA: MIT Prr.
- Corsetti, Giancarlo and Paolo Pesenti. 2001. "Welfare and Macroeconomic Interdependence." The Quarterly Journal of Economics 116 (2):pp. 421–445.
- Crucini, M.J. and C. Telmer. 2012. "Microeconomic sources of real exchange rate variability." Tech. rep., Tepper School of Business, Carnegie Mellon University.
- Davydenko, Sergei A., Strebulaev Ilya A., and Zhao Xiaofei. 2012. "A Market-Based Study of the Cost of Default." *Review of Financial Studies* forthcoming.
- Dixit, A.K. and R.S. Pindyck. 1994. Investment under uncertainty. Princeton Univ. Pr.
- Dixit, Avinash. 1991. "Analytical Approximations in Models of Hysteresis." Review of Economic Studies 58 (1):141–51.
- EEC. 1990. "One Market, One Money: An Evaluation of the Potential Benefits and Cost of Forming an Economic and Monetary Union." Tech. Rep. 44, European Economy.
- Engel, C. and J.H. Rogers. 1996. "How Wide Is the Border?" The American Economic Review 86 (5):1112–1125.
- ———. 2001. "Deviations from purchasing power parity: causes and welfare costs." *Journal* of International Economics 55 (1):29–57.

- Fuchs, W. and F. Lippi. 2006. "Monetary Union with Voluntary Participation1." Review of Economic Studies 73 (2):437–457.
- Karlin, S. and H.M. Taylor. 1981. A second course in stochastic processes, vol. 2. Academic Pr.
- Krugman, P. 1979. "A model of balance-of-payments crises." Journal of money, credit and banking 11 (3):311–325.
- Kushner, Harold J. and Paul Dupuis. 2001. Numerical Methods for Stochastic Control Problems in Continuous Time. Springer, 2nd edition.
- Laeven, L. and F. Valencia. 2008. "Systemic banking crises: a new database." Tech. Rep. 2008-2224, International Monetary Fund.
- Lane, P.R. 2006. "The real effects of EMU." Tech. rep., IIIS Discussion Paper No. 115.
- Lothian, James R. and Mark P. Taylor. 1996. "Real Exchange Rate Behavior: The Recent Float from the Perspective of the Past Two Centuries." *Journal of Political Economy* 104 (3):pp. 488–509.
- Mendizabal, Hugo Rodriguez. 2002. "Monetary Union and the Transaction Cost Savings of a Single Currency." *Review of International Economics* 10 (2):263–277.
- Murray, C.J. and D.H. Papell. 2002. "The purchasing power parity persistence paradigm." *Journal of International Economics* 56 (1):1–19.
- Mussa, M. 1986. "Nominal exchange rate regimes and the behavior of real exchange rates: Evidence and implications." *Carnegie-Rochester Conference Series on Public Policy* 25 (1):117–214.
- Obstfeld, M. and K. Rogoff. 2000. "New directions for stochastic open economy models." Journal of international economics 50 (1):117–153.
- Rodriguez-Clare, A., C. Arkolakis, and A. Costinot. 2012. "New trade models, same old gains." *American Economic Review, forthcoming*.
- Rogers, John H. 2002. "Monetary union, price level convergence, and inflation: how close is Europe to the United States?" International Finance Discussion Papers 740, Board of Governors of the Federal Reserve System (U.S.).

- Rogoff, K. 1996. "The purchasing power parity puzzle." *Journal of Economic literature* 34 (2):647–668.
- Rose., Andrew K. 2008. "Currency Unions." The New Palgrave Dictionary of Economics .
- Rossi, Barbara. 2005. "Confidence Intervals for Half-Life Deviations from Purchasing Power Parity." Journal of Business & Economic Statistics 23 (4):pp. 432–442.
- Sandleris, Guido and Mark L.J. Wright. 2011. "The Costs of Financial Crises: Resource Misallocation, Productivity and Welfare in the 2001 Argentine Crisis." Working Paper 17552, National Bureau of Economic Research.
- Stokey, Nancy L. 2008. *Economics of Inaction: Stochastic Control Models with Fixed Costs.* Princeton University Press.
- Strobel, F. 2007. "Joining European Monetary Union: A Real Options Perspective." Scottish Journal of Political Economy 54 (1):105–115.
- Taylor, Alan M. and Mark P. Taylori. 2004. "The Purchasing Power Parity Debate." The Journal of Economic Perspectives 18 (4):135–158.
- Trigeorgis, L. 1996. *Real options: Managerial flexibility and strategy in resource allocation.* the MIT Pr.
- Weiss, L.A. 1990. "Bankruptcy resolution:: Direct costs and violation of priority of claims." Journal of Financial Economics 27 (2):285–314.

Appendix

A Dynamics of the state variable Y

$$dZ = \frac{1}{n} \sum_{i=1}^{n} dX_{i} = \frac{1}{n} \sum_{i=1}^{n} \left[-\mu X_{i} dt + \sigma dw_{i} + \sigma_{c} dw_{c} \right]$$
$$= -\mu Z dt + \frac{\sigma}{n} \sum_{i=1}^{n} dw_{i} + \sigma_{c} dw_{c}$$

Then

$$dx_{i} = dX_{i} - dZ = -\mu (X_{i} - Z) dt + \sigma dw_{i} - \frac{\sigma}{n} \sum_{j=1}^{n} dw_{j}$$
(A-1)

$$= -\mu x_i dt + \sigma \frac{n-1}{n} dw_i - \sigma \frac{1}{n} \sum_{j \neq i} dw_j$$
(A-2)

Applying Itô's Lemma,

$$dY = 2 \sum_{i=1}^{n} x_i dx_i + \frac{1}{2} \sum_{i=1}^{n} 2 E[(dx_i)^2]$$

$$= 2 \sum_{i=1}^{n} x_i \left[-\mu x_i dt + \sigma dw_i - \frac{1}{n} \sum_{j=1}^{n} dw_j \right] + \frac{1}{2} \sum_{i=1}^{n} 2 E[(dx_i)^2]$$

$$= -2\mu \sum_{i=1}^{n} x_i^2 dt + 2 \sum_{i=1}^{n} x_i \left[\sigma dw_i - \frac{\sigma}{n} \sum_{j=1}^{n} dw_j \right]$$

$$+ n \left[\sigma^2 \left(\frac{n-1}{n} \right)^2 dt + (n-1) \sigma^2 \frac{1}{n^2} \right] dt \quad \text{using (A-2)}$$

$$= \left[(n-1) \sigma^2 - 2\mu Y \right] dt + 2\sigma \sum_{i=1}^{n} x_i dw_i - \frac{2\sigma}{n} \left(\sum_{i=1}^{n} x_i \right) \left(\sum_{j=1}^{n} dw_j \right)$$

$$= \left[(n-1) \sigma^2 - 2\mu Y \right] dt + 2\sigma \sum_{i=1}^{n} x_i dw_i$$

because

$$\sum_{i=1}^{n} x_i = \sum_{i=1}^{n} X_i - n z = 0.$$

Then

$$E[dY^{2}] = 4 \sigma^{2} \sum_{i=1}^{n} x_{i}^{2} dt = 4 \sigma^{2} Y dt;$$

therefore we can write

$$dY = \left[\, (n-1) \, \sigma^2 - 2 \, \mu \, Y \, \right] \, dt + 2 \, \sigma \, Y^{1/2} \, dW \,,$$

where W is a standard Wiener process.

B The case without the union-wide policy

In this section we consider the case where there is passive union-wide policy, so that Z = 0. Additionally we assume that there are no common shocks, i.e. $\sigma_c = 0$. In this case we have:

$$dx_i = -\mu x_i dt + \sigma dw_i \tag{A-3}$$

Applying Itô's Lemma,

$$dY = 2 \sum_{i=1}^{n} x_i dx_i + \frac{1}{2} \sum_{i=1}^{n} 2 E[(dx_i)^2]$$

= $2 \sum_{i=1}^{n} x_i [-\mu x_i dt + \sigma dw_i] + \frac{1}{2} \sum_{i=1}^{n} 2 E[(dx_i)^2]$
= $-2\mu \sum_{i=1}^{n} x_i^2 dt + 2 \sum_{i=1}^{n} x_i \sigma dw_i + n \sigma^2 dt$
= $[n \sigma^2 - 2\mu Y] dt + 2\sigma \sum_{i=1}^{n} x_i dw_i$

Then

$$E[dY^{2}] = 4 \sigma^{2} \sum_{i=1}^{n} x_{i}^{2} dt = 4 \sigma^{2} Y dt$$

therefore we can write

$$dY = \left[\sigma^2 - 2\,\mu\,Y\right] \,dt + 2\,\sigma\,Y^{1/2}\,dW$$

where W is a standard Wiener process. Notice that this law of motion is identical to the case with a union-wide policy and no common shocks, except that in that case the drift features the term n - 1.

Indeed one can solve for the optimal stopping time by simply considering the case without a union-wide policy and changing two parameters, which we now label with ', namely the number of countries and the constant in the instantaneous return function. In particular, the optimal value of \overline{Y} is the same in the original problem with the union wide policy Z in equation (5) and in the problem with: i) Z = 0, ii) no aggregate shocks, i.e. $\sigma_c = 0$, iii) the number of countries equal to n' = n - 1, and iv) the value $\alpha' = \alpha n/(n-1)$. Due to i) and *ii)* shocks to each country misalignment are independent, but with Z = 0, the process for Y is more volatile, i.e. its drift is larger in algebraic value, as shown above. The adjustment in *iv)* is because the problem still has the instantaneous return function $U = n\alpha - \beta/2Y$.

C The case of two asymmetric countries

We can write

$$Z = \frac{\beta_1}{\beta_1 + \beta_2} X_1 + \frac{\beta_2}{\beta_1 + \beta_2} X_2 = \arg\min_{z} \beta_1 (X_1 - z)^2 + \beta_2 (X_2 - z)^2$$

The minimized value satisfy

$$\beta_1 (X_1 - Z)^2 + \beta_2 (X_2 - Z)^2 = \frac{\beta_1 \beta_2^2 + \beta_2 \beta_1^2}{(\beta_1 + \beta_2)^2} (X_1 - X_2)^2 = \frac{\beta_1 \beta_2}{\beta_1 + \beta_2} (X_1 - X_2)^2$$

Note that if $\beta_1 = \beta_2 = \beta$ then

$$\beta Y = \beta_1 (X_1 - Z)^2 + \beta_2 (X_2 - Z)^2 = \frac{\beta}{2} (X_1 - X_2)^2$$

which suggest to define:

$$Y \equiv (X_1 - X_2)^2 / 2$$
 (A-4)

To derive an expression for dY we first note that

$$d(X_1 - X_2) = -\mu (X_1 - X_2) dt + \sqrt{\sigma_1^2 + \sigma_2^2} dW,$$

and using Ito's lemma and the definition of Y we obtain:

$$dY = \left[\left(\frac{\sigma_1^2 + \sigma_2^2}{2} \right) - \mu \, 2Y \right] dt + 2 \sqrt{\frac{\sigma_1^2 + \sigma_2^2}{2} \, Y} \, dW \tag{A-5}$$

Note that for the case of $\sigma_1 = \sigma_2 = \sigma$ this expression is the same as the benchmark model with homogeneous countries and with n = 2.

Thus the expression for \overline{Y} for the economy with heterogenous α 's, β 's and σ 's is the same as it will be obtained if the union has homogenous countries with the triplet $(\bar{\alpha}, \bar{\sigma}, \bar{\beta})$ given by:

$$\bar{\alpha} = \frac{\alpha_1 + \alpha_2}{2}, \ \bar{\sigma}^2 = \frac{\sigma_1^2 + \sigma_2^2}{2} \text{ and } \bar{\beta} = 2 \frac{\beta_1 \beta_2}{\beta_1 + \beta_2} \le \frac{\beta_1 + \beta_2}{2},$$
 (A-6)

with equality if and only if $\beta_1 = \beta_2$. This inequality follows because $\overline{\beta}$ is the harmonic mean of β_1 and β_2 . With this definitions we can write the flow utility as:

$$u_1 + u_2 \equiv \alpha_1 + \alpha_2 + \beta_1 (X_1 - Z)^2 + \beta_2 (X_2 - Z)^2 = n \,\bar{\alpha} + \bar{\beta} \, Y \tag{A-7}$$

where Y is defined by equation (A-4) and follows:

$$dY = \left[(n-1)\bar{\sigma}^2 - 2\,\mu\,Y \right] dt + 2\,\sqrt{\bar{\sigma}\,Y}\,dW \,\,, \tag{A-8}$$

for n = 2.

Since we show that \overline{Y} is increasing in $\overline{\beta}$ in the homogenous case, dispersion on the β 's decrease \overline{Y} , because the harmonic mean is smaller than the arithmetic mean.

D Power series solution

Here we derive the power series solution to the differential equation (9). Substituting (11) into it, we have

$$\begin{array}{lll} 0 &=& 2 \ \sigma^2 \ Y \ \sum_{m=2}^{\infty} \ m(m-1) \ c_m \ Y^{m-2} + \left[\left(n-1 \right) \sigma^2 - 2 \ \mu \ Y \right] \ \sum_{m=1}^{\infty} \ m \ c_m \ Y^{m-1} \\ &\quad - \ r \ \sum_{m=0}^{\infty} \ c_m \ Y^m + n \ \alpha - \frac{1}{2} \ \beta \ Y \\ &=& 2 \ \sigma^2 \ \sum_{m=2}^{\infty} \ m(m-1) \ c_m \ Y^{m-1} + (n-1) \ \sigma^2 \ \sum_{m=1}^{\infty} \ m \ c_m \ Y^{m-1} - 2 \ \mu \ \sum_{m=1}^{\infty} \ m \ c_m \ Y^m \\ &\quad - \ r \ \sum_{m=0}^{\infty} \ c_m \ Y^m + n \ \alpha - \frac{1}{2} \ \beta \ Y \\ &=& 2 \ \sigma^2 \ \sum_{m'=1}^{\infty} \ (m'+1)m' \ c_{m'+1} \ Y^{m'} + (n-1) \ \sigma^2 \ \sum_{m'=0}^{\infty} \ (m'+1) \ c_{m'+1} \ Y^{m'} - 2 \ \mu \ \sum_{m=1}^{\infty} \ m \ c_m \ Y^m \\ &\quad - \ r \ \sum_{m=0}^{\infty} \ c_m \ Y^m + n \ \alpha - \frac{1}{2} \ \beta \ Y \\ &=& \left[\left(n-1 \right) \sigma^2 \ c_1 - r \ c_0 + n \ \alpha \right] + \left[4 \ \sigma^2 \ c_2 + 2 \ (n-1) \ \sigma^2 \ c_2 - 2 \ \mu \ c_1 - r \ c_1 - \frac{1}{2} \ \beta \ Y \\ &\quad + \ \sum_{m=2}^{\infty} \left[2 \ \sigma^2 \ m(m+1) \ c_{m+1} + (n-1) \ \sigma^2 \ (m+1) \ c_{m+1} - 2 \ \mu \ m \ c_m - r \ c_m \ \right] \ Y^m \\ &=& \left[(n-1) \ \sigma^2 \ c_1 - r \ c_0 + n \ \alpha \right] + \left[2 \ (n+1) \ \sigma^2 \ c_2 - (2 \ \mu + r) \ c_1 - \frac{1}{2} \ \beta \ Y \\ &\quad + \ \sum_{m=2}^{\infty} \left[(2m+n-1) \ (m+1) \ \sigma^2 \ c_{m+1} - (2 \ \mu \ m + r) \ c_m \ \right] \ Y^m \end{array}$$

As this is an identity in Y, we equate the coefficients of all powers of y separately to zero, yielding

$$c_1 = \frac{r c_0 - n \alpha}{(n-1) \sigma^2}, \qquad c_2 = \frac{\frac{1}{2} \beta + (2 \mu + r) c_1}{2 (n+1) \sigma^2}$$

and

$$c_{m+1} = \frac{2\,\mu\,m+r}{(2\,m+n-1)\,(m+1)\,\sigma^2} \,c_m \quad \text{for all } m \ge 2.$$

Since $c_{m+1}/c_m \to 0$ as $m \to \infty$, the series converges absolutely for all Y.

E Now-or-never decision

For each country, we have (A-2),

$$dx_i(t) = -\mu \ x_i(t) \ dt + \sigma \ \frac{n-1}{n} \ dw_i - \sigma \frac{1}{n} \ \sum_{j \neq i} \ dw_j \, .$$

Therefore

$$d[x_{i}(t) e^{\mu t}] = e^{\mu t} [dx_{i}(t) + \mu x_{i}(t)] = \sigma e^{\mu t} \left[\sigma \frac{n-1}{n} dw_{i} - \sigma \frac{1}{n} \sum_{j \neq i} dw_{j} \right],$$

and

$$x_i(t) e^{\mu t} = x_i(0) + \sigma \int_0^t e^{\mu s} \left[\sigma \frac{n-1}{n} dw_i - \sigma \frac{1}{n} \sum_{j \neq i} dw_j \right]$$

or

$$x_i(t) = x_i(0) e^{-\mu t} + \sigma \int_0^t e^{-\mu (t-s)} \left[\sigma \frac{n-1}{n} dw_i - \sigma \frac{1}{n} \sum_{j \neq i} dw_j \right]$$

Therefore

$$E_0 \left[x_i(t)^2 \right] = x_i(0)^2 e^{-2\mu t} + \sigma^2 \left[\left(\frac{n-1}{n} \right)^2 + (n-1) \left(\frac{1}{n} \right)^2 \right] \int_0^t e^{-2\mu (t-s)} ds$$

= $x_i(0)^2 e^{-2\mu t} + \sigma^2 \frac{n-1}{n} \frac{1-e^{-2\mu t}}{2\mu}.$

Therefore

$$\int_0^T \mathcal{E}_0 \left[x_i(0)^2 \right] e^{-rt} dt = x_i(0)^2 \frac{1 - e^{-(2\mu + r)T}}{2\mu + r} + \frac{\sigma^2}{2\mu} \left\{ \frac{1 - e^{-rT}}{r} - \frac{1 - e^{-(2\mu + r)T}}{2\mu + r} \right\}$$
$$= \left[x_i(0)^2 - \frac{n - 1}{n} \frac{\sigma^2}{2\mu} \right] \frac{1 - e^{-(2\mu + r)T}}{2\mu + r} + \frac{n - 1}{n} \frac{\sigma^2}{2\mu} \frac{1 - e^{-rT}}{r}.$$

Summing over i,

$$\int_0^T E_0[Y(t)] e^{-rt} dt = \left[Y(0) - \frac{(n-1)\sigma^2}{2\mu} \right] \frac{1 - e^{-(2\mu+r)T}}{2\mu+r} + \frac{(n-1)\sigma^2}{2\mu} \frac{1 - e^{-rT}}{r}.$$

Then the expected aggregate utility from continuation of the euro until time T is

$$\int_{0}^{T} \left(n \alpha - \frac{1}{2} \beta E_{0} \left[Y(t) \right] \right) e^{-rt} dt$$

$$= n \alpha \frac{1 - e^{-rT}}{r} - \frac{1}{2} \beta \left\{ \left[Y(0) - \frac{(n-1)\sigma^{2}}{2\mu} \right] \frac{1 - e^{-(2\mu+r)T}}{2\mu+r} + \frac{(n-1)\sigma^{2}}{2\mu} \frac{1 - e^{-rT}}{r} \right\}$$

$$= \left[n \alpha - \frac{(n-1)\beta\sigma^{2}}{4\mu} \right] \frac{1 - e^{-rT}}{r} - \frac{1}{2}\beta \left[Y(0) - \frac{(n-1)\sigma^{2}}{2\mu} \right] \frac{1 - e^{-(2\mu+r)T}}{2\mu+r}$$

Letting $T \to \infty$, we have the value of starting at Y(0) and continuing for ever:

$$V_E(Y(0)) = \int_0^\infty \left(n \, \alpha - \frac{1}{2} \, \beta \, E_0 \left[Y(t) \right] \right) \, e^{-r \, t} \, dt$$

= $\left[n \, \alpha - \frac{(n-1) \, \beta \, \sigma^2}{4 \, \mu} \right] \, \frac{1}{r} - \frac{1}{2} \, \beta \, \left[Y(0) - \frac{(n-1) \, \sigma^2}{2 \, \mu} \right] \, \frac{1}{2 \, \mu + r} \quad (A-9)$

If the only choice is to abandon either now or never, it is better to abandon if $V_E(Y(0)) < -\Phi$, i.e.

$$\frac{1}{2}\beta \left[Y(0) - \frac{(n-1)\sigma^2}{2\mu}\right] \frac{1}{2\mu + r} > \Phi + \left[n\alpha - \frac{(n-1)\beta\sigma^2}{4\mu}\right] \frac{1}{r},$$

or

$$\begin{split} Y(0) &> \frac{(n-1)\sigma^2}{2\mu} + \frac{2(2\mu+r)}{\beta}\Phi + \frac{2(2\mu+r)}{\beta}\left[n\alpha - \frac{(n-1)\beta\sigma^2}{4\mu}\right] \frac{1}{r} \\ &= \frac{2(2\mu+r)}{r\beta}\left[r\Phi + n\alpha\right] + (n-1)\left[1 - \frac{2\mu+r}{r}\right]\frac{\sigma^2}{2\mu} \\ &= \frac{2(2\mu+r)}{r\beta}\left[r\Phi + n\alpha\right] - \frac{(n-1)\sigma^2}{r} \end{split}$$

The right hand side in the last line is the threshold \widehat{Y} for the now-or-never abandonment decision.

F Comparative Static of \bar{Y}

In this appendix we show four comparative static results of the optimal threshold \overline{Y} sated in Section 4.2. We start with a result we use to prove this claim. Let θ be any of the parameters α, μ , or β . Let $\overline{Y}(\theta)$ be the optimal threshold as a function of the parameter. Fix a value $Y' \ge 0$ and let $V(Y; Y', \theta)$ be defined for all $Y \le Y'$:

$$V(Y; Y', \theta) = \mathbb{E}\left[\int_{0}^{\tau(Y')} U(Y(t); \theta) e^{-rt} dt - e^{-r\tau(Y')} \Phi \quad \middle| \quad Y(0) = Y, \theta\right]$$
(A-10)

and $V(Y; Y', \theta) = -\Phi$ for Y > Y', where $\tau(Y')$ is the first time that Y(t) hits Y'.

LEMMA 1. Assume that

 $V(Y; \overline{Y}(\theta), \theta') > V(Y; \overline{Y}(\theta), \theta)$ for all $Y \leq \overline{Y}(\theta)$,

with equality if $Y = \overline{Y}(\theta)$. Then $\overline{Y}(\theta') \ge \overline{Y}(\theta)$.

To prove this lemma assume that $\overline{Y}(\theta') < \overline{Y}(\theta)$. Consider to follow the policy $\tau(\overline{Y}(\theta))$ when the value of the parameter is θ' . By hypothesis

$$-\Phi = V\left(\overline{Y}(\theta'); \overline{Y}(\theta'), \theta'\right) < V\left(\overline{Y}(\theta'); \overline{Y}(\theta), \theta'\right)$$

a contradiction with the optimality of $\overline{Y}(\theta')$ and $\overline{Y}(\theta') < \overline{Y}(\theta)$.

To show 1 we note that $U(Y, \alpha)$ is strictly increasing in α for each Y, and thus we verify the hypothesis of the lemma. To show 4 we note that the distribution of Y(t) conditional on Y(0) = Y and Y(s) < Y' for all $s \in (0, t)$ is stochastically lower for higher values of μ . Since U(Y) is decreasing in Y and $\Phi > 0$ then we verify the hypothesis of the lemma. To show 2 we note that $U(Y, \alpha)$ is strictly decreasing in β for each Y > 0, and thus we verify the hypothesis of the lemma. To show 3 we note that \overline{Y} depends only on the sum $r\Phi + n\alpha$ and hence, it follows from 1. To show 5 compute $\partial V(Y; \overline{Y})/\partial r$ evaluate it at $Y < \overline{Y}$. When $\alpha = 0$ this expression is strictly positive if $\beta > 0$.

G The case of small discount rates

In this section we analyze the case where r = 0, which allows some analytical comparative statics. This also provides a good approximation to the solution when r > 0 provided that σ^2 is large relative to r and the range of inaction is small. Furthermore, we use this case to develop an approximation for small value of μ and r. The result of this section are developed for the case with Z = 0, and hence n and α has to be changed accordingly as explained in Appendix B.

In the undiscounted case the interesting set of parameters is the one for which $\bar{Y} < \infty$ and the corresponding stopping time is finite. This set is characterized by $\beta/\alpha > 4 \mu/\sigma^2$. Furthermore, for r = 0 we set $\Phi = 0$ since in the case where the thresholds \bar{Y} is achieved with probability one, the fixed cost has no effect on the problem.

With these parameters, we find that the threshold \overline{Y} :

- i) is only a function of n and the ratios β/α and μ/σ^2 ,
- ii) is strictly decreasing in β/α ,
- iii) tends to 0 as $\beta/\alpha \to \infty$,
- iv) tends to $+\infty$ as $\beta/\alpha \to \infty$,
- v) is given by $\bar{Y} = 2(n+2)\alpha/\beta$ which is independent of σ^2 when $\mu = 0$, and

vi) is (locally) increasing in μ/σ^2 when evaluated near $\mu/\sigma^2 = 0$, with derivative: $16 (\alpha/\beta)^2 (2+n)/(4+n)$ at zero.

For the case of low discounting (small r and μ), we have an approximation for the threshold \overline{Y} :

$$\bar{Y} = 2(n+2)\left(\frac{\alpha}{\beta} + \frac{r\,\Phi/n}{\beta}\right) + 16\left(\frac{n+2}{n+4}\right)\left(\frac{\alpha}{\beta}\right)^2\left(\frac{\mu - r/n}{\sigma^2}\right) + o\left(||(\mu, r)||\right)$$

where o(x) denote terms of order smaller than x. The expression in equation (14) is obtained by using the equivalence for the case where Z = 0, as explained in Appendix B.

The proofs are in Appendix H.

H Propositions for zero and low discount rates

For notational purposes this appendix uses the case where there the collective is not using the "optimal union-wide policy", i.e. when Z = 0 and $\sigma_c = 0$. Appendix B explains how to map the results for the case with Z = 0 into the case with a optimal union-wise policy as in equation (5).

For r = 0 the problem becomes:

$$V(Y) = E\left[\int_0^\tau U(Y(t)) dt \mid Y(0) = Y\right]$$

where

$$U(Y) = n \alpha - \frac{\beta}{2} Y .$$

First we characterize the value of inaction, i.e. the value that results from setting $\tau = \infty$.

Proposition 1: Assume r = 0 and $\sigma^2 > 0$. Let $\tau = \infty$ and denote the value of staying forever in the union as \hat{V} . If $\mu > 0$:

$$\hat{V}(Y) = \begin{cases} +\infty & \text{if } \frac{\beta}{\alpha} < 4\frac{\mu}{\sigma^2} \\ \frac{1}{4}\frac{\beta}{\mu} \left[n\frac{\sigma^2}{2\mu} - Y(0) \right] & \text{if } \frac{\beta}{\alpha} = 4\frac{\mu}{\sigma^2} \\ -\infty & \text{if } \frac{\beta}{\alpha} > 4\frac{\mu}{\sigma^2} \end{cases}$$

If $\mu = 0$, then $\hat{V}(Y) = -\infty$. **Proof of Proposition 1**:

Proof of Proposition 1:

Each country's x follows:

$$x_i(t) = x_i(0)e^{-\mu t} + \sigma \int_0^t e^{-\mu(t-s)} dW_{i,s}$$

thus

$$\mathcal{E}_0\left[x_i(t)^2\right] = x_i(0)^2 e^{-2\mu t} + \sigma^2 \int_0^t e^{-2\mu(t-s)} ds = x_i(0)^2 e^{-2\mu t} + \sigma^2 \frac{1 - e^{-2\mu t}}{2\mu}$$

and integrating this expression we obtain up to a fixed time T > 0:

$$\int_0^T \mathcal{E}_0 \left[x_i(t)^2 \right] dt = x_i(0)^2 \frac{1 - e^{-2\mu T}}{2\mu} + \frac{\sigma^2}{2\mu} T - \sigma^2 \int_0^T \frac{e^{-2\mu t}}{2\mu} dt$$
$$= x_i(0)^2 \frac{1 - e^{-2\mu T}}{2\mu} + \frac{\sigma^2}{2\mu} T - \sigma^2 \frac{1 - e^{-2\mu T}}{4\mu^2}$$

Note that $Y(t) = \sum_{i=1}^{n} x_i(t)^2$ and consider

$$\begin{split} \hat{V}(Y;T) &\equiv \int_0^T \mathbf{E} \left[U\left(Y\left(t\right)\right) \ \big| \ Y(0) = Y \ \right] dt = n\alpha T - \frac{\beta}{2} \mathbf{E} \left[Y(t) \big| Y(0) = Y \ \right] \\ &= n\alpha T - \frac{\beta}{2} \sum_{i=1}^n \int_0^T \mathbf{E}_0 \left[x_i(t)^2 \right] dt \\ &= nT \left(\alpha - \frac{\beta\sigma^2}{4\mu} \right) - \frac{\beta}{2} \left(Y(0) \frac{1 - e^{-2\mu T}}{2\mu} + n\sigma^2 \frac{1 - e^{-2\mu T}}{4\mu^2} \right) \end{split}$$

Taking $T \to \infty$ we obtain the desired expressions. If $\mu = 0$ we have $E_0[Y(t)] = Y(0) + n\sigma^2 t$ so that:

$$\hat{V}(Y;T) \equiv = n\alpha T - \frac{\beta}{2} \left(Y(0) T + n\sigma^2 \frac{T^2}{2} \right)$$

We are interested in the configuration of parameters for which $\hat{V} = -\infty$, i.e. the case where $\beta/\alpha > 4\mu/\sigma^2$. In this case the optimal decision rule will involve exiting the union when a $\bar{Y} < \infty$ is reached. We now show that the value of such a policy for any $\bar{Y} < \infty$ is finite. A preliminary step is to show that the stopping time for an arbitrary threshold is finite.

Proposition 2: Assume r = 0 and $\sigma^2 > 0$. Let $\tau(\bar{Y})$ denote the first time Y reaches $\bar{Y} < \infty$. This stopping time is finite with probability one, and:

$$E\left[\tau(\bar{Y}) \mid Y(0) = Y\right] = \frac{1}{n\sigma^2}(\bar{Y} - Y) + \frac{1}{(n+2)n\sigma^2} \frac{\mu}{\sigma^2} \sum_{m=2}^{\infty} D_m \left[\frac{\mu}{\sigma^2}\right]^{m-2} (\bar{Y}^m - Y^m) < \infty$$

where

$$D_m \equiv \prod_{j=2}^{m-1} d_j \text{ for } m \ge 3, \quad D_2 = 1, \quad \text{and} \quad d_m \equiv \frac{2m}{(2m+n)(m+1)} \text{ for } m \ge 2.$$
 (A-11)

Proof of Proposition 2:

Fix $0 < \overline{Y} < \infty$. Let $\mathcal{T}(Y) = \mathbb{E}[\tau(\overline{Y}) | Y(0) = Y]$. This function satisfies the same ordinary differential equation as the Bellman equation in the inaction region, with $\beta = r = 0$ and $\alpha = 1/n$. Thus it has a power series representation with coefficients:

$$\mathcal{T}(Y) = c_0 - \frac{1}{n\sigma^2}Y - \frac{1}{(n+2)n\sigma^2}\frac{\mu}{\sigma^2}\sum_{m=2}^{\infty}D_m \left[\frac{\mu}{\sigma^2}\right]^{m-2}Y^m$$

The boundary condition is that $\mathcal{T}(\bar{Y}) = 0$ so we solve for c_0 to get:

$$\mathcal{T}(Y) = \frac{1}{n\sigma^2}(\bar{Y} - Y) + \frac{1}{(n+2)n\sigma^2} \frac{\mu}{\sigma^2} \sum_{m=2}^{\infty} D_m \left[\frac{\mu}{\sigma^2}\right]^{m-2} (\bar{Y}^m - Y^m).$$

Note that, as required, $\mathcal{T}(Y) > 0$ for $Y \in [0, \overline{Y})$.

In the case of $\mu = 0$ the expected time until reaching the barrier \bar{Y} starting from Y is simply: $(\bar{Y} - Y)/(n\sigma^2)$, a result obtained in Alvarez and Lippi (2012).

Proposition 2 implies that, for the parameter for which the value of never exiting the union diverges to $-\infty$, the value of of following a threshold policy is finite, since for any $\bar{Y} < \infty$:

$$V(Y) \ge \left(n\alpha - \frac{\beta}{2}\bar{Y}\right) E\left[\tau(\bar{Y}) \mid Y(0) = Y\right] > -\infty ,$$

and moreover, V(0) > 0, by considering the feasible policy $\overline{Y} = n \alpha / \beta$ and using the previous lower bound.

The next step is to find the optimal threshold \bar{Y} as a function of the parameters. We do so by using the power series solution of the differential equation for the value function in the range of inaction given in the appendix and imposing smooth pasting. This gives one equation in one unknown.

Proposition 3: Assume that $\sigma^2 > 0$, r = 0, and that $\beta/\alpha > 4\mu/\sigma^2$. Then the optimal threshold \bar{Y} is finite, and it is given by the unique positive solution to:

$$1 = \frac{1}{4(n+2)} \left[\frac{\beta}{\alpha} - 4\frac{\mu}{\sigma^2} \right] \sum_{m=2}^{\infty} D_m m \left[\frac{\mu}{\sigma^2} \right]^{m-2} \bar{Y}^{m-1} ,$$

where D_m 's are given in (A-11). Moreover the threshold \bar{Y} : i) is only a function of n and the ratios β/α and μ/σ^2 , ii) is strictly decreasing in β/α , iii) tends to 0 as $\beta/\alpha \to \infty$, iv) tends to $+\infty$ as $\beta/\alpha \to \infty$, v) is given by $\bar{Y} = 2(n+2)\alpha/\beta$ which is independent of σ^2 when $\mu = 0$, and vi) is (locally) increasing in μ/σ^2 when evaluated near $\mu/\sigma^2 = 0$.

Proof of Proposition 3:

The power series representation for the solution of the ordinary differential equation from Appendix A gives, for the case when r = 0, the following expression for V'(Y):

$$V'(Y) = c_1 + \sum_{m=2}^{\infty} c_m \, m \, Y^{m-1} = -\frac{\alpha}{\sigma^2} + \frac{\alpha}{4(n+2)\sigma^2} \left[\frac{\beta}{\alpha} - 4\frac{\mu}{\sigma^2}\right] \sum_{m=2}^{\infty} D_m \, m \, \left[\frac{\mu}{\sigma^2}\right]^{m-2} \, Y^{m-1}$$

Setting $V'(\bar{Y}) = 0$ we obtain:

$$1 = \frac{1}{4(n+2)} \left[\frac{\beta}{\alpha} - 4\frac{\mu}{\sigma^2} \right] \sum_{m=2}^{\infty} D_m m \left[\frac{\mu}{\sigma^2} \right]^{m-2} \bar{Y}^{m-1}$$

where the D_m coefficients were defined in Proposition 2.

Since $V'(0) = -\alpha/\sigma^2 < 0$, then the smallest strictly positive value $\bar{Y} > 0$ for which $V'(\bar{Y}) = 0$ must be a local minimum. By hypothesis $\frac{\beta}{\alpha} - 4\frac{\mu}{\sigma^2} > 0$, and thus the right hand side of this expression goes to zero as \bar{Y} goes to zero and goes to infinity as \bar{Y} diverges, hence there is always a unique strictly solution to this equation.

By inspection the implied solution for \bar{Y} only depends on n, β/α , and μ/σ^2 .

Since the right hand side is increasing in increasing in β/α for any \bar{Y} , then the optimal threshold is decreasing. The limits cases for \bar{Y} follow directly from this argument.

The expression for the case of $\mu/\sigma^2 = 0$ follows from direct computation.

To obtain $\partial \bar{Y}/\partial(\mu/\sigma^2) < 0$ at $\mu/\sigma^2 = 0$ we set $\alpha = \sigma^2 = 1$ (which is without loss of generality), normalize the right hand side by 4(n+2) and differentiate it w.r.t. to μ and evaluate at $\mu = 0$ obtaining:

$$-4D_2 \times 2\bar{Y} + \beta D_3 \, 3 \, \bar{Y}^2 = \bar{Y} \left[-8 + \beta d_2 \, 3\bar{Y} \right] = \bar{Y} \left[-8 + \beta \frac{4}{(4+n)3} \, 3\bar{Y} \right]$$

where the last lines use the expressions for D_3 and for d_2 . Replacing the value of \bar{Y} for $\mu = 0$ we obtain

$$-8 D_2 \bar{Y} + \beta D_3 3 \bar{Y}^2 = 4 \bar{Y} \left[-2 + \frac{\beta}{(4+n)} \frac{2(n+2)}{\beta} \right]$$
$$= 4 \bar{Y} \left[-2 + \frac{4+2n}{4+n} \right] = -\frac{16 \bar{Y}}{4+n} < 0$$

This gives a strictly negative derivative at $\mu = 0$. Since the RHS is C^1 w.r.t. to μ/σ^2 and \bar{Y} and since its derivative w.r.t. \bar{Y} is non-zero, the implicit function theorem implies that \bar{Y} is strictly increasing in μ/σ^2 a neighborhood of $\mu/\sigma^2 = 0$. To obtain $\partial \bar{Y}/\partial(\mu/\sigma^2) < 0$ at $\mu/\sigma^2 = 0$ let the RHS of equation determining \bar{Y} be $G(u, \bar{Y})$ where $u \equiv \mu/\sigma^2$. We need to compute $G_u(0, \bar{Y})$ and $G_{\bar{Y}}(0, \bar{Y})$ and evaluate it at $\bar{Y} = (\alpha/\beta)2(n+2)$. We have:

$$4(n+2) G_u(u,\bar{Y}) = -4\sum_{m=2}^{\infty} D_m m [u]^{m-2} \bar{Y}^{m-1} + \left[\frac{\beta}{\alpha} - 4u\right] \sum_{m=2}^{\infty} D_m m (m-2) [u]^{m-3} \bar{Y}^{m-1}$$

Evaluated at u = 0 we have:

$$4(n+2) G_u(0,\bar{Y}) = -4 D_2 \ 2\bar{Y} + \frac{\beta}{\alpha} D_3 \ 3\bar{Y}^2$$

We also have:

$$4(n+2) G_{\bar{Y}}(u,\bar{Y}) = \left[\frac{\beta}{\alpha} - 4u\right] \sum_{m=2}^{\infty} D_m m (m-1) [u]^{m-2} \bar{Y}^{m-2}$$

which evaluated at u = 0 gives:

$$4(n+2) G_{\bar{Y}}(0,\bar{Y}) = \frac{\beta}{\alpha} D_2 2$$

Thus,

$$\frac{\partial \bar{Y}(\mu/\sigma^2)}{\partial (\mu/\sigma^2)} = -\frac{-4\,D_2\,\,2\bar{Y} + \frac{\beta}{\alpha}\,D_3\,3\,\bar{Y}^2}{\frac{\beta}{\alpha}\,D_2\,2} = -\bar{Y}\left[-4\frac{\alpha}{\beta} + \frac{D_3\,3}{D_2\,2}\,\bar{Y}\right] \\ = -\bar{Y}\left[-4\frac{\alpha}{\beta} + \frac{4}{(4+n)3\,2}\,\bar{Y}\right] = -\bar{Y}4\left[-\frac{\alpha}{\beta} + \frac{1}{(4+n)2}\,\bar{Y}\right]$$

and replacing $\bar{Y} = (\alpha/\beta)2(n+2)$ we have:

$$\begin{aligned} \frac{\partial \bar{Y}(\mu/\sigma^2)}{\partial (\mu/\sigma^2)} &= -2(n+2)\left(\frac{\alpha}{\beta}\right)^2 4\left[-1+\frac{2(n+2)}{(4+n)^2}\right] = 2(n+2)\left(\frac{\alpha}{\beta}\right)^2 4\frac{2}{4+n} \\ &= 16\left(\frac{\alpha}{\beta}\right)^2 \frac{2+n}{4+n} \;. \end{aligned}$$

The next proposition provides an approximation for the threshold \bar{Y} for small values of μ and r.

Proposition 4: Assume that $\beta > 0$, $\alpha > 0$, $\sigma^2 > 0$ and that r, μ, Φ are non-negative and that $\beta/\alpha > 4\mu/\sigma^2$. The optimal threshold \bar{Y} satisfies

$$\bar{Y} = 2(n+2)\left(\frac{\alpha}{\beta} + \frac{r\,\Phi/n}{\beta}\right) + 16\left(\frac{n+2}{n+4}\right)\left(\frac{\alpha}{\beta}\right)^2\left(\frac{\mu - r/n}{\sigma^2}\right) + o\left(||(\mu, r)||\right)$$

where o(x) denote of order smaller than x.

Proposition 4 is based on a first order expansion of \overline{Y} around (r, μ) around (0, 0) for fixed strictly positive value of β, α, σ^2 , i.e.:

$$\bar{Y}(\mu, r) = \bar{Y}(0, 0) + \frac{\partial \bar{Y}(0, 0)}{\partial r} r + \frac{\partial \bar{Y}(0, 0)}{\partial \mu} \mu + o(||(\mu, r)||) .$$

The approximate expression in equation (A-12) shows that whether \bar{Y} is increasing (resp. decreasing) with σ^2 or not depends on comparing whether $r/n - \mu$ is positive (resp. negative). Note that when $r = n \mu$ the threshold is independent of σ^2 , generalizing the result obtained for $r = \mu = 0$. Note that when $r/n \neq \sigma^2$, the value of \bar{Y} can be very sensitive w.r.t. σ^2 if the volatility is very small. Regardless of whether \bar{Y} is increasing or decreasing on σ^2 , on the domain of Proposition 4, i.e. when $\beta/\alpha > 4\mu/\sigma^2$, it is easy to show that $\bar{Y} - \hat{Y}$, the difference between the optimal threshold and the "now or never" threshold is increasing on σ^2 . In other words, the option value is increasing in σ^2 .

Finally, while the approximation is only valid for small r and μ , it accurately predicts whether \bar{Y} is monotone or not. Note that for n = 5, r = 0.05 and $\mu = 0.01$ it accurately predicts that \bar{Y} does not depend on σ^2 . Moreover, for the values $\Phi = 100$, $\beta = 2$ and $\alpha = 1$ it also accurately predicts $\bar{Y} = 14$.

Proof of Proposition 4:

An expression for $\partial \bar{Y}(0,0)/\partial \mu$ can be computed immediately from the derivative in Proposition 3. So we turn to the derivative of \bar{Y} w.r.t. r fixing $\mu = 0$. For this we use the power series expansion of the solution to the o.d.e. and write a system of two equations, value matching and smooth pasting, in two unknowns, c_1 and \bar{Y} . The first equation is given by value matching multiplied by r, where we have replaced the coefficient c_0 from its expression in terms of c_1 and where we have written the other coefficients, $c_m(c_1, r)$ as functions of c_1 and r. We have:

$$0 = n(c_1\sigma^2 + \alpha) + r\Phi + r\left[c_1\bar{Y} + \sum_{m=2}^{\infty} c_m(c_1, r)\,\bar{Y}^m\right]$$
$$0 = c_1 + \sum_{m=2}^{\infty} m\,c_m(c_1, r)\,\bar{Y}^{m-1}$$

where:

$$c_2(c_1,r) = \frac{\beta/2 + rc_1}{2\sigma^2(n+2)}, \quad c_{m+1}(c_1,r) = \left(\frac{r}{\sigma^2}\right)^{m-1} \frac{c_2(c_1,m)}{(2m+n)(m+1)} \text{ for } m \ge 2.$$

We will totally differentiate this system, for which it is useful to note that:

$$\frac{\partial c_2(c_1,0)}{\partial c_1} = 0, \quad \frac{\partial c_2(c_1,0)}{\partial r} = \frac{c_1}{2\sigma^2(n+2)} = -\frac{\alpha}{2\beta\sigma^2(n+2)}$$
$$\frac{\partial c_3(c_1,0)}{\partial c_1} = 0, \quad \frac{\partial c_3(c_1,0)}{\partial r} = \frac{1}{\sigma^2}\frac{c_2}{(4+n)3} = \frac{1}{\sigma^2(4+n)3}\frac{\beta}{\sigma^2(n+2)4}$$
$$\frac{\partial c_{m+1}(c_1,0)}{\partial c_1} = \frac{\partial c_{m+1}(c_1,0)}{\partial r} = c_m(c_1,0) = 0 \quad \text{for all } m \ge 3.$$

We have:

$$0 = \Phi + \left[c_1 \bar{Y} + \sum_{m=2}^{\infty} c_m(c_1, r) \bar{Y}^m\right] + \left(n\sigma^2 + r\sum_{m=2}^{\infty} \frac{\partial c_m(c_1, r)}{\partial c_1} \bar{Y}^m\right) \frac{\partial c_1}{\partial r}$$
$$+ r \left[c_1 + \sum_{m=2}^{\infty} c_m(c_1, r) m \bar{Y}^{m-1}\right] \frac{\partial \bar{Y}}{\partial r}$$
$$0 = \sum_{m=2}^{\infty} m \frac{\partial c_m(c_1, r)}{\partial r} \bar{Y}^{m-1} + \left(1 + \sum_{m=2}^{\infty} m \frac{\partial c_m(c_1, r)}{\partial c_1} \bar{Y}^{m-1}\right) \frac{\partial c_1}{\partial r}$$
$$+ \left(\sum_{m=2}^{\infty} m (m-1) c_m(c_1, r) \bar{Y}^{m-2}\right) \frac{\partial \bar{Y}}{\partial r}$$

Evaluating the first equation at r = 0 we obtain

$$\frac{\partial c_1}{\partial r} = -\frac{\Phi + \left[c_1 \bar{Y} + c_2 \bar{Y}^2\right]}{n\sigma^2}$$

•

Evaluating the second equation at r = 0 we obtain

$$\frac{\partial \bar{Y}}{\partial r} = -\sum_{m=2}^{3} m \frac{\partial c_m(c_1, r)}{\partial r} \frac{1}{2 c_2} \bar{Y}^{m-1} - \frac{1}{2 c_2} \frac{\partial c_1}{\partial r}$$

replacing the value of c_2 :

$$\frac{\partial \bar{Y}}{\partial r} = -\frac{\partial c_2(c_1, r)}{\partial r} \frac{2}{2c_2} \bar{Y} - \frac{\partial c_3(c_1, r)}{\partial r} \frac{3}{2c_2} \bar{Y}^2 + \frac{1}{2c_2} \frac{\Phi + \left[c_1 \bar{Y} + c_2 \bar{Y}^2\right]}{n\sigma^2}$$

replacing the expressions for $\partial c_2/\partial r$ and $\partial c_3/\partial r$:

$$\frac{\partial \bar{Y}}{\partial r} = -\frac{c_1}{2\sigma^2(n+2)} \frac{2}{2c_2} \bar{Y} - \frac{1}{\sigma^2} \frac{c_2}{(4+n)3} \frac{3}{2c_2} \bar{Y}^2 + \frac{2(n+2)}{\beta} \left(\frac{\Phi + \left[c_1 \bar{Y} + c_2 \bar{Y}^2 \right]}{n} \right)$$
$$= -\frac{1}{\sigma^2(n+2)} \frac{c_1}{2c_2} \bar{Y} - \frac{1}{\sigma^2(4+n)2} \bar{Y}^2 + \frac{2(n+2)}{n\beta} \left(c_1 \bar{Y} + c_2 \bar{Y}^2 \right) + \frac{2(n+2)}{n\beta} \Phi$$

using that $\bar{Y} = -c_1/(2c_2)$ and $c_1 = -\alpha/\sigma^2$:

$$\frac{\partial Y}{\partial r} = \frac{1}{\sigma^2(n+2)}\bar{Y}^2 - \frac{1}{\sigma^2(4+n)2}\bar{Y}^2 + \frac{2(n+2)}{n\beta}\bar{Y}\left(c_1 + c_2\bar{Y}\right) + \frac{2(n+2)}{n\beta}\Phi$$
$$= \left[\frac{(4+n)2 - (n+2)}{(n+2)\sigma^2(4+n)2} + \frac{2(n+2)}{n\beta}c_2\right]\bar{Y}^2 - \frac{2(n+2)}{n\beta}\frac{\alpha}{\sigma^2}\bar{Y} + \frac{2(n+2)}{n\beta}\Phi$$

using that $\bar{Y} = (\alpha/\beta)2(n+2)$:

$$\frac{\partial \bar{Y}}{\partial r} = \left[\frac{6+n}{(n+2)\sigma^2(4+n)^2} + \frac{2(n+2)}{n\beta}c_2 - \frac{1}{n\sigma^2}\right]\bar{Y}^2 + \frac{2(n+2)}{n\beta}\Phi$$

replacing back c_2 :

$$\begin{split} \frac{\partial \bar{Y}}{\partial r} &= \left[\frac{6+n}{(n+2)\sigma^2(4+n)2} + \frac{2(n+2)}{n\beta} \frac{\beta}{4\sigma^2(n+2)} - \frac{1}{n\sigma^2} \right] \bar{Y}^2 + \frac{2(n+2)}{n\beta} \Phi \\ &= \left[\frac{6+n}{(n+2)\sigma^2(4+n)2} + \frac{1}{2n\sigma^2} - \frac{1}{n\sigma^2} \right] \bar{Y}^2 + \frac{2(n+2)}{n\beta} \Phi \\ &= \left[\frac{6+n}{(n+2)\sigma^2(4+n)2} - \frac{1}{2n\sigma^2} \right] \bar{Y}^2 + \frac{2(n+2)}{n\beta} \Phi \\ &= \frac{1}{2\sigma^2} \left[\frac{6+n}{(n+2)(4+n)} - \frac{1}{n} \right] \bar{Y}^2 + \frac{2(n+2)}{n\beta} \Phi \\ &= \frac{1}{2\sigma^2} \left[\frac{(6+n)n - (n+2)(4+n)}{(n+2)(4+n)n} \right] \bar{Y}^2 + \frac{2(n+2)}{n\beta} \Phi \\ &= \frac{1}{2\sigma^2} \left[\frac{6n+n^2 - 4n - 8 - n^2 - 2n}{(n+2)(4+n)n} \right] \bar{Y}^2 + \frac{2(n+2)}{n\beta} \Phi \\ &= -\frac{4}{\sigma^2(n+2)(4+n)n} \bar{Y}^2 + \frac{2(n+2)}{n\beta} \Phi \end{split}$$

and replacing back $\bar{Y}:$

$$\frac{\partial \bar{Y}}{\partial r} = -\frac{4(n+2)^2 4}{\sigma^2 (n+2)(4+n)n} \left(\frac{\alpha}{\beta}\right)^2 + \frac{2(n+2)}{n\beta} \Phi$$
$$= -\frac{16(n+2)}{(4+n)n} \frac{1}{\sigma^2} \left(\frac{\alpha}{\beta}\right)^2 + \frac{2(n+2)}{n} \frac{\Phi}{\beta}$$
$$= \frac{2(n+2)}{n} \left[-\frac{8}{(4+n)} \frac{1}{\sigma^2} \left(\frac{\alpha}{\beta}\right)^2 + \frac{\Phi}{\beta}\right]$$

Now we use the expression of the two derivatives in the expansion to obtain:

$$\bar{Y} = \frac{\alpha}{\beta} 2(n+2) + \frac{2(n+2)}{n} \left[-\frac{8}{(4+n)} \frac{r}{\sigma^2} \left(\frac{\alpha}{\beta}\right)^2 + \frac{r\Phi}{\beta} \right]$$

$$+ 16 \left(\frac{\alpha}{\beta}\right)^2 \frac{2+n}{4+n} \frac{\mu}{\sigma^2} + o\left(||(\mu,r)||\right)$$
(A-12)

which after rearranging gives the desired expression. \Box

I Derivative of \overline{Y} with respect to σ^2 at $r = (n-1) \mu$

In this appendix we show that when $r = (n-1) \mu$ then \overline{Y} is independent of σ .

Recall that the power series solution (11) is

$$V(Y) = \sum_{m=0}^{\infty} c_m Y^m ,$$

where c_0 is to be determined, and, defining $\tau = 1/\sigma^2$, we have recursively

$$c_{1} = \frac{(r c_{0} - n \alpha) \tau}{n - 1},$$

$$c_{2} = \frac{\left[\frac{1}{2}\beta + (2\mu + r) c_{1}\right] \tau}{2(n + 1)},$$

$$c_{m+1} = \frac{(2\mu m + r) \tau}{(2m + n - 1)(m + 1)} c_{m} \text{ for all } m \ge 2.$$

For $m = 0, 1, \ldots$ define

$$f_m = \frac{2\,\mu\,m + r}{(2\,m + n - 1)\,(m + 1)}\,,\tag{A-13}$$

and

$$F_0 = 1, \quad F_{m+1} = f_m \ F_m = \prod_{k=0}^m f_k.$$
 (A-14)

to write the equations for the coefficients as

$$c_1 = f_0 c_0 \tau - \frac{n}{n-1} \alpha \tau, \qquad (A-15)$$

$$c_2 = \left[\frac{\beta}{4(n+1)} + f_1 c_1\right] \tau,$$
 (A-16)

$$c_m = \frac{F_m}{F_2} \tau^{m-2} c_2 \text{ for all } m \ge 3.$$
 (A-17)

In the power series solution, we can take any one of the coefficients c_m as an independent variable, and use (A-15), (A-16) and (A-17) to express all the others in terms of that one. It will prove most convenient to choose c_2 for this role. Write the solution as $V(Y; c_2, \theta)$ where θ will stand for any of the parameters r, α , β , μ or τ , and the c_m for $m = 0, 1, 3, \ldots$ are all expressed as functions of c_2 and θ . Then \overline{Y} and c_2 are defined by the value matching and smooth pasting conditions

$$V(\overline{Y}; c_2, \theta) = -\Phi \tag{A-18}$$

$$V'(\overline{Y}; c_2, \theta) = 0 \tag{A-19}$$

Taking total differentials,

$$V' \, d\overline{Y} + \frac{\partial V}{\partial c_2} \, dc_2 + \frac{\partial V}{\partial \theta} \, d\theta = 0 ,$$

$$V'' \, d\overline{Y} + \frac{\partial V'}{\partial c_2} \, dc_2 + \frac{\partial V'}{\partial \theta} \, d\theta = 0 ,$$

where the various derivatives of V are understood to be evaluated at $(\overline{Y}; c_2, \theta)$. Using (A-19) in the first of these and substituting into the second,

$$V'' \, d\overline{Y} = \left\{ \begin{array}{c} \frac{\partial V'/\partial c_2}{\partial V/\partial c_2} \, \frac{\partial V}{\partial \theta} - \frac{\partial V'}{\partial \theta} \end{array} \right\} \, d\theta \,. \tag{A-20}$$

Since $V''(\overline{Y}; c_2, \theta) > 0$, the sign of $d\overline{Y}/d\theta$ is same as the sign of the expression in the large brackets on the right hand side.

From (A-17) we have, for all $m \ge 3$,

$$\frac{\partial c_m}{\partial c_2} = \frac{F_m}{F_2} \ \tau^{m-2} \,, \tag{A-21}$$

and, differentiating (A-15) and (A-16) using (A-13) and (A-14), it is easy to verify that the same extends to m = 0 and 1 also.

Therefore

$$\frac{\partial V}{\partial c_2} = \sum_{m=0}^{\infty} \frac{\partial c_m}{\partial c_2} Y^m$$

$$= \sum_{m=0}^{\infty} \frac{F_m}{F_2} \tau^{m-2} Y^m$$

$$= \frac{\tau^{-2}}{F_2} \sum_{m=0}^{\infty} F_m \tau^m Y^m$$
(A-22)

and

$$V' = \sum_{m=0}^{\infty} \, m \, c_m \, Y^{m-1} \,,$$

(note: including the m = 0 term is harmless) therefore

$$\frac{\partial V'}{\partial c_2} = \sum_{m=0}^{\infty} m \frac{\partial c_m}{\partial c_2} Y^{m-1}$$

$$= \sum_{m=0}^{\infty} \frac{F_m}{F_2} \tau^{m-2} m Y^{m-1}$$

$$= \frac{\tau^{-2}}{F_2} \sum_{m=0}^{\infty} m F_m \tau^m Y^{m-1}$$
(A-23)

Observe that $\partial V'/\partial c_2 > 0$; therefore from (A-20) the sign of $d\overline{Y}/d\theta$ is the same as that of

$$\frac{\partial V/\partial \theta}{\partial V/\partial c_2} - \frac{\partial V'/\partial \theta}{\partial V'/\partial c_2} \tag{A-24}$$

The key parameter of concern for us is $\tau \equiv \sigma^{-2}$. Since c_2 is the chosen independent variable, from (A-17) we have

$$\frac{\partial c_m}{\partial \tau} = (m-2) \frac{F_m}{F_2} \tau^{m-3} c_2 \quad \text{for all } m \ge 3, \qquad (A-25)$$

which can be harmlessly extended to m = 2. Next, from (A-16),

$$c_1 = \frac{c_2}{f_1} \tau^{-1} - \frac{\beta}{4(n+1)f_1} = \frac{F_1}{F_2} c_2 \tau^{-1} - \frac{F_1}{F_2} \frac{\beta}{4(n+1)}, \qquad (A-26)$$

and

$$c_{0} = \frac{1}{f_{0}} \tau^{-1} c_{1} + \frac{\alpha}{f_{0}} \frac{n-1}{n}$$

$$= \frac{1}{f_{0}} \tau^{-1} \left[\frac{F_{1}}{F_{2}} c_{2} \tau^{-1} - \frac{F_{1}}{F_{2}} \frac{\beta}{4(n+1)} \right] + \frac{\alpha}{f_{0}} \frac{n-1}{n}$$

$$= \frac{\alpha}{f_{0}} \frac{n-1}{n} + \frac{F_{0}}{F_{2}} \tau^{-2} c_{2} - \frac{F_{0}}{F_{2}} \frac{\beta}{4(n+1)} \tau^{-1}$$
(A-27)

Therefore

$$\frac{\partial V}{\partial \tau} = \frac{\partial c_0}{\partial \tau} + \frac{\partial c_1}{\partial \tau} Y + \sum_{m=3}^{\infty} \frac{\partial c_m}{\partial \tau} Y^m$$

$$= -2 \frac{F_0}{F_2} \tau^{-3} c_2 + \frac{F_0}{F_2} \frac{\beta}{4(n+1)} \tau^{-2} - \frac{F_1}{F_2} c_2 \tau^{-2} Y + \sum_{m=3}^{\infty} (m-2) \frac{F_m}{F_2} \tau^{m-3} c_2 Y^m$$

$$= \frac{F_0}{F_2} \frac{\beta}{4(n+1)} \tau^{-2} + \frac{c_2}{F_2} \tau^{-3} \sum_{m=0}^{\infty} (m-2) F_m \tau^m Y^m.$$
(A-28)

Observe how some terms for m = 0 and 1 have been absorbed into the general sum, and a term for m = 2 has been harmlessly added. Finally,

$$\frac{\partial V'}{\partial \tau} \equiv \frac{\partial}{\partial Y} \left(\frac{\partial V}{\partial \tau} \right) = \frac{c_2}{F_2} \tau^{-3} \sum_{m=0}^{\infty} m \left(m - 2 \right) F_m \tau^m Y^{m-1}$$
(A-29)

So the condition for $\partial \overline{Y}/\partial \sigma < 0$ or $\partial \overline{Y}/\partial \tau > 0$ is

$$\frac{\frac{F_0}{F_2}\frac{\beta}{4(n+1)}\tau^{-2} + \frac{c_2}{F_2}\tau^{-3}\sum_{m=0}^{\infty}(m-2)F_m\tau^m\overline{Y}^m}{\frac{\tau^{-2}}{F_2}\sum_{m=0}^{\infty}F_m\tau^m\overline{Y}^m} > \frac{\frac{c_2}{F_2}\tau^{-3}\sum_{m=0}^{\infty}m(m-2)F_m\tau^m\overline{Y}^{m-1}}{\frac{\tau^{-2}}{F_2}\sum_{m=0}^{\infty}mF_m\tau^m\overline{Y}^{m-1}}.$$

Canceling some common factors and using $F_0 = 1$, this becomes

$$\frac{\frac{\tau}{c_2}\frac{\beta}{4(n+1)} + \sum_{m=0}^{\infty} (m-2) F_m \tau^m \overline{Y}^m}{\sum_{m=0}^{\infty} F_m \tau^m \overline{Y}^m} > \frac{\sum_{m=0}^{\infty} m (m-2) F_m \tau^m \overline{Y}^{m-1}}{\sum_{m=0}^{\infty} m F_m \tau^m \overline{Y}^{m-1}}.$$
 (A-30)

We want to prove that when $r = (n - 1) \mu$, this holds as an equality. In this situation,

$$f_m = \frac{2\,\mu\,m + (n-1)\,\mu}{(2\,m+n-1)(m+1)} = \frac{\mu}{m+1}\,.$$
(A-31)

Therefore, using (A-14),

$$F_{m+1} = \prod_{k=0}^{m} \frac{\mu}{k+1} = \frac{\mu^{m+1}}{(m+1)!}.$$
 (A-32)

This simplifies the various expressions in the inequality (A-30). We have

$$\sum_{m=1}^{\infty} F_m \tau^m \overline{Y}^m = \sum_{m=0}^{\infty} \frac{1}{m!} (\mu \tau \overline{Y})^m = e^{\mu \tau \overline{Y}} = e^J,$$

introducing, for convenience of notation, the abbreviation $J = \mu \tau \overline{Y}$.

Next

$$\sum_{m=0}^{\infty} m F_m \tau^m \overline{Y}^m = \sum_{m=1}^{\infty} m \frac{\mu^m}{m!} \tau^m \overline{Y}^m$$
$$= \mu \tau \overline{Y} \sum_{m=1}^{\infty} \frac{1}{(m-1)!} \mu^{m-1} \tau^{m-1} \overline{Y}^{m-1}$$
$$= \mu \tau \overline{Y} \sum_{m=0}^{\infty} \frac{1}{m!} J^m = J e^J$$

Finally

$$\begin{split} \sum_{m=0}^{\infty} m \left(m-2\right) F_m \tau^m \overline{Y}^m &= \sum_{m=1}^{\infty} \frac{m-2}{(m-1)!} \mu^m \tau^m \overline{Y}^m \\ &= J \sum_{m=1}^{\infty} \frac{m-2}{(m-1)!} J^{m-1} = J \sum_{m=0}^{\infty} \frac{m-1}{m!} J^m \\ &= J \sum_{m=0}^{\infty} \frac{m}{m!} J^m - J \sum_{m=0}^{\infty} \frac{1}{m!} J^m \\ &= J^2 \sum_{m=1}^{\infty} \frac{1}{(m-1)!} J^{m-1} - J e^J \\ &= J^2 \sum_{m=0}^{\infty} \frac{1}{m!} J^m - J e^J \\ &= J^2 e^J - J e^J = J (J-1) e^J \end{split}$$

Using all these, the (A-30) is

$$\frac{\frac{\tau}{c_2} \frac{\beta}{4(n+2)} + J \ e^J - 2 \ e^J}{e^J} > \frac{J \left(J - 1\right) e^J / Y}{J \ e^J / Y} \,,$$

or

$$\frac{\tau}{c_2} \frac{\beta}{4(n+2)} + J e^J - 2 e^J > (J-1) e^J,$$
$$\frac{\tau}{c_2} \frac{\beta}{4(n+2)} > e^J.$$
(A-33)

or

Now consider the smooth pasting condition

$$\begin{aligned} 0 &= V'(\overline{Y}) = c_1 + \sum_{m=2}^{\infty} m \, c_m \, \overline{Y}^{m-1} \\ &= \frac{1}{f_1} \left[c_2 \, \tau^{-1} - \frac{\beta}{4(n+1)} \right] + \sum_{m=2}^{\infty} m \, \frac{F_m}{F_2} \, \tau^{m-2} \, c_2 \, \overline{Y}^{m-1} \quad \text{using (A-16) and (A-17)} \\ &= -\frac{F_1}{F_2} \frac{\beta}{4(n+1)} + \frac{c_2}{F_2} \, \sum_{m=1}^{\infty} m \, F_m \, \tau^{m-2} \, \overline{Y}^{m-1} \quad \text{using (A-14) for } m = 1 \\ &= -\frac{F_1}{F_2} \frac{\beta}{4(n+1)} + \frac{c_2}{F_2} \, \sum_{m=1}^{\infty} m \, \frac{\mu^m}{m!} \, \tau^{m-2} \, \overline{Y}^{m-1} \\ &= -\frac{F_1}{F_2} \frac{\beta}{4(n+1)} + \frac{c_2}{F_2} \, \sum_{m=1}^{\infty} \frac{1}{(m-1)!} \, \mu^m \, \tau^{m-2} \, \overline{Y}^{m-1} \\ &= -\frac{F_1}{F_2} \frac{\beta}{4(n+1)} + \frac{c_2}{F_2} \, \mu \, \tau^{-1} \sum_{m=1}^{\infty} \frac{1}{(m-1)!} \, (\mu \, \tau \, \overline{Y})^{m-1} \\ &= -\frac{F_1}{F_2} \frac{\beta}{4(n+1)} + \frac{c_2}{F_2} \, \mu \, \tau^{-1} \, e^J \end{aligned}$$

Therefore

$$\frac{\tau F_1}{\mu c_2} \frac{\beta}{4(n+1)} = e^{\beta}$$

or

$$\frac{\tau}{c_2}\frac{\beta}{4(n+2)} = e^J \quad \text{using (A-32) for } m = 0.$$

Thus (A-33) holds as an equality.

J Discrete time *i.i.d.* case

Consider the case where μ goes to infinity, so Y is iid. In particular consider the discrete time model with

$$X_i(t+\Delta) = X_i(t) - \mu_\Delta \Delta X_i(t) + \sqrt{\Delta}\sigma_\Delta W_i + \sqrt{\Delta}\sigma_{c,\Delta} W_c$$
(A-34)

for a period of length Δ where we index the drift and volatility by Δ and were W_i, W_c are iid normal random variables. Set $\mu_{\Delta} \Delta = 1$ and thus we have

$$X_i(t+\Delta) = \sqrt{\Delta}\,\sigma_{\Delta}\,W_i + \sqrt{\Delta}\,\sigma_{c,\Delta}\,W_c \tag{A-35}$$

and taking into account the union-wide policy Z:

$$x_i(t+\Delta) \equiv X_i(t+\Delta) - Z(t+\Delta) = \sqrt{\Delta}\,\sigma_\Delta\,\left(W_i - \frac{1}{n}\sum_{j=1}^n W_j\right)$$

thus the collective state variable is given by

$$Y \equiv \sum_{i=1}^{n} [x_i(t+\Delta)]^2 = \Delta \sigma_{\Delta}^2 \sum_{i=1}^{n} \left(\frac{n-1}{n} W_i - \frac{1}{n} \sum_{j \neq i}^{n} W_j\right)^2$$
(A-36)

Let $\bar{\sigma}^2$ the unconditional variance of the continuous time process, which satisfies: $\bar{\sigma}^2 = \sigma^2/(2\mu)$. We can also let σ_{Δ} change with Δ and μ_{Δ} so that the unconditional variance stays constant with Δ , which gives

$$\Delta \sigma_{\Delta}^2 = \bar{\sigma}^2 \, 2 \, \mu_{\Delta} \, \Delta = 2 \, \bar{\sigma}^2 \tag{A-37}$$

and thus

$$Y \equiv \sum_{i=1}^{n} \left[x_i(t+\Delta) \right]^2 = 2 \,\bar{\sigma}^2 \,\sum_{i=1}^{n} \left(\frac{n-1}{n} W_i - \frac{1}{n} \sum_{j \neq i}^{n} W_j \right)^2 \tag{A-38}$$

In this case we will make the comparative static with respect to $\bar{\sigma}^2$.

Thus, when X_i are iid and the time period is of length $\Delta > 0$ the value function becomes:

$$V(Y; \bar{\sigma}^{2}) =$$

$$\max\left\{-\Phi, \ \Delta(\alpha n - \frac{\beta}{2}Y) + \frac{1}{1 + r\Delta}E\left[V\left(2\bar{\sigma}^{2}\sum_{i=1}^{n}\left(\frac{n-1}{n}W_{i} - \frac{1}{n}\sum_{j\neq i}^{n}W_{j}\right)^{2}; \bar{\sigma}^{2}\right)\right]\right\}$$
(A-39)

The threshold \overline{Y} solves:

$$\overline{Y} = \frac{\alpha n}{\beta/2} + \frac{\Phi}{\Delta\beta/2} + \frac{1}{(1+r\Delta)\beta/2} E\left[V\left(2\,\overline{\sigma}^2\,\sum_{i=1}^n \left(\frac{n-1}{n}W_i - \frac{1}{n}\sum_{j\neq i}^n W_j\right)^2;\,\overline{\sigma}^2\right)\right]$$
(A-40)

Note that for any $\Delta > 0$ the operator defined by the left hand side of equation (A-39) is a contraction. First we argue that for a given Y, the function $V(Y; \bar{\sigma}^2)$ is decreasing in $\bar{\sigma}^2$. This can be shown by a guess and verify argument. Second we argue that the value function is decreasing in $\bar{\sigma}^2$, which can also be shown using the previous result and a guess and verify strategy. Finally, using these two results it is immediate to show that the optimal threshold is also decreasing in $\bar{\sigma}^2$.

K Baseline Parameter Values

In this appendix we discuss the literature which we use to select our benchmark parameter values.

Parameters σ and μ .

Engel and Rogers (2001) reports standard deviation for 12-month changes in CPI measured in the same currency across cities in Europe located in different countries of 0.072 for the period 1981-1997.⁷

Crucini and Telmer (2012) compute the variance of 12-month price changes for 300 comparable goods and services for 123 cities and 78 countries for the period 1990-2005. They estimate that the common component of the variance of log price changes for cities located in different countries is 0.01, which gives a 0.1 standard deviation.⁸

A standard reference for estimates of variability on changes on real exchange rates, measured using CPI is Mussa (1986); this gives estimates of this standard deviation above 0.07 for major european countries. He argues, convincingly, that real exchange rates tend to be more volatile when nominal exchange rates are floating. 9

The surveys Rogoff (1996) and Taylor and Taylori (2004) report point estimates of the half-life of (relative) PPP deviation typically in the 3-5 years range. Yet these estimates are quite imprecise, since reliable estimation of the speed of convergence requires either very long data sets or the pooling of the experience of many countries, see Murray and Papell (2002) and Rossi (2005).

⁷See Table 2, column variance of $\Delta P(j, k)$ for 12-months, row International, which gives a variance of $100 \times \log$ changes of 52.3. This is the mean variance of all pairs of cities across located in different countries. This variance is much larger than the one intra-nationally, which is 0.96. For comparison Engel and Rogers (1996) report that the average standard deviation across 14 goods of the two months price changes in common currency across US and Canadian cities to be 0.0367 for the period 1978 to 1994. Annualizing this standard deviation gives 0.0899.

⁸See Table 4 "Variance of Changes in LOP Deviations", rows OECD countries, International, column across goods (common), which gives a variance of 0.010. This is much larger than the variance across the same countries, which is 0.001

⁹Mussa (1986) computed variance of (log) changes on quarterly real exchange rates, where each quarterly real exchange rate is computed by averaging nominal exchange rates during the quarter and dividing it by CPI. The figures are for 1957-1984 period. For the sub-period where nominal exchange rates are pegged, he finds that the variance is about half of the variance for the whole period. To annualize this quarterly variance we multiplied it by 4. Due to the assumed mean reversion, and the averaging used in this construction, this volatility are lower bounds for σ .

Engel and Rogers (2001) pooled recent data from many countries and find no evidence of different degree of mean reversion for PPP deviation in currency unions. Lothian and Taylor (1996) use long time series argue for similar speed of mean reversion on floats and pegs.

Cecchetti, Mark, and Sonora (2002) use long time series and CPI for US states to find that relative PPP deviations have a half-life of about 9 years.

Using prices for comparable goods across cities around the world, Rogers (2002) finds a decrease in the cross-sectional dispersion of prices across countries in the Euro area to levels similar to the ones of US states, which had happened mostly before the establishment of the euro. Using the Eurostat PPP price index, Lane (2006) finds that while the annual dispersion in inflation rates have not been much different to the variation across US regions, inflation differentials in the euro area have been more persistent.

Parameters α and Φ .

Mendizabal (2002) estimates reduction on transaction cost as high as 0.69% of GDP for members countries, and EEC (1990) estimated them to be about 0.04% of GDP. The other source are gains from trade. We use the lower bound of Rose. (2008) estimates, which gives a long run increase of trade of 30%. We translate the predicted increase in trade as it would have been due to a reduction on trade cost, and write its welfare-equivalent units of GDP using the method of Rodriguez-Clare, Arkolakis, and Costinot (2012), which gives a value of about 2% of GDP. ¹⁰ To be on the conservative side we select a value of α of 0.02.

Sandleris and Wright (2011) studied in detail the cost of the 2001 argentinean crises, for which they find a cost of about 25% of GDP. This case of which seems appropriate given that dollars were a legal tender before the public debt default and conversion of asset and liabilities from dollars to pesos. Laeven and Valencia (2008) compile an extensive database with description of statistics around crises and a brief narrative. The experience of argentina is among the costlier, as measured as GDP performance around the crisis time, but by no means the most dramatic one. We set the value of $\Phi = n 0.20$. These high values associated with financial distressed are not inconsistent with the ones estimated in the corporate finance literature as the economic cost associated with financial distressed firms.¹¹

¹⁰We use an import to GDP ratio of 30% and an Armington elasticity ϵ of 7, where ratio of the real income is $W'/W = (\lambda'/\lambda)^{-1/\epsilon}$ where λ' and λ are the domestic absorption after the currency union and before respectively. Thus we have $W'/W = ((1 - 0.3 \times 1.3) / (1 - 0.3))^{-1/7} = 1.0199$ i.e. an approximately 2% gain.

¹¹Weiss (1990) estimates the direct cost of reorganization to be 3% of total value of the firm. Andrade and Kaplan (1998) and Davydenko, A., and Xiaofei (2012) estimates the direct and indirect economic cost

Parameter β .

First consider an economy with two tradable goods, and a symmetric CES utility function

$$U(q_1, q_2) = \left[q_1^{1-1/\eta} + q_2^{1-1/\eta}\right]^{\eta/(\eta-1)}$$

where consumers face a price of the fist good e^x and the second has a price normalized to one. We interpret good 1 to be the local good, and the good 2 to be the foreign good. Production must satisfy $q_1 + q_2 = 1$. We let V(x) the indirect utility of the representative consumer at an equilibrium where the relative price of the first good is x. We have

$$V(x) = U(q(x), 1 - q(x)) \text{ where } q(x) \text{ solves } \frac{U_1(q(x), 1 - q(x))}{U_2(q(x), 1 - q(x))} = e^x$$

We have $\frac{q(x)}{1-q(x)} = e^{-\eta x}$ or $q(x) = \frac{e^{-\eta x}}{1+e^{-\eta x}}$ so q(0) = 1/2 and $q'(0) = -\eta/2$. Differentiating V we have

$$V'(x) = [U_1(q, 1-q) - U_2(q, 1-q)] q'(x)$$

and

$$V''(x) = [U_1(q, 1-q) - U_2(q, 1-q)] q''(x) + [U_{11}(q, 1-q) - 2U_{12}(q, 1-q) + U_{22}(q, 1-q)] q'(x)^2$$

Expanding V around x = 0 and ignoring terms cubic and higher:

$$V(x) \approx U(q(0), 1 - q(0)) + \frac{1}{2} [U_{11}(q(0), 1 - q(0)) - 2U_{12}(q(0), 1 - q(0)) + U_{22}(q(0), 1 - q(0))] q'(0)^2 x^2$$

= $U(q(0), 1 - q(0)) + [U_{11}(q(0), 1 - q(0)) - U_{12}(q(0), 1 - q(0))] q'(0)^2 x^2$

where we use that $U_1(q(0), 1 - q(0)) = U_2(q(0), 1 - q(0))$ and symmetry. Computing the derivatives we have:

$$U_{1} = \left[q_{1}^{1-1/\eta} + q_{2}^{1-1/\eta}\right]^{\eta/(\eta-1)-1} q_{1}^{-1/\eta}$$

$$U_{12} = \left(1 - \frac{1}{\eta}\right) \left[q_{1}^{1-1/\eta} + q_{2}^{1-1/\eta}\right]^{\eta/(\eta-1)-2} \left(\eta/(\eta-1) - 1\right) q_{1}^{-1/\eta} q_{2}^{-1/\eta}$$

$$U_{11} = \left(1 - \frac{1}{\eta}\right) \left[q_{1}^{1-1/\eta} + q_{2}^{1-1/\eta}\right]^{\eta/(\eta-1)-2} \left(\eta/(\eta-1) - 1\right) q_{1}^{-1/\eta} q_{1}^{-1/\eta}$$

$$- \frac{1}{\eta} \left[q_{1}^{1-1/\eta} + q_{2}^{1-1/\eta}\right]^{\eta/(\eta-1)-1} q_{1}^{-1/\eta-1}$$

of financial distress to be in the order of 10% and 20% (resp.) of the total value of the firm. Thus if the flow value of a firm is 5 times its value -a very low multiple for a corporation, but a more appropriate value for a whole economy-, and taking a 15% to be the cost of re-organization, then if 30% of the asset of the economy are in firms that need to be reorganized, one will obtain a cost of approximately 20%, as in our benchmark value.

Thus, dividing by U(q(0), 1-q(0)), to compute the change in equivalent consumption units:

$$\begin{aligned} \frac{V(x)}{U(q(0), 1 - q(0))} &\approx 1 - \frac{1}{\eta} \frac{\left[q_1^{1-1/\eta} + q_2^{1-1/\eta}\right]^{\eta/(\eta-1)-1}}{\left[q_1^{1-1/\eta} + q_2^{1-1/\eta}\right]^{\eta/(\eta-1)}} q_1^{-1/\eta-1} \left(\frac{\eta}{q(0)}\right)^2 x^2 \\ &= 1 - \frac{1}{\eta} \frac{q(0)^{-1/\eta-1}}{\left[q(0)^{1-1/\eta} + q(0)^{1-1/\eta}\right]} \left(\frac{\eta}{q(0)}\right)^2 x^2 \\ &= 1 - \frac{1}{\eta} \frac{q(0)^{1-1/\eta}}{\left[q(0)^{1-1/\eta} + q(0)^{1-1/\eta}\right]} q(0)^2 \left(\frac{\eta}{q(0)}\right)^2 x^2 \\ &= 1 - \frac{q(0)^{1-1/\eta}}{\left[q(0)^{1-1/\eta} + q(0)^{1-1/\eta}\right]} \eta \ x^2 = 1 - \frac{1}{2} \eta \ x^2 \end{aligned}$$

Now consider an economy with a non-tradable sector, which preference $\hat{U}(q_N, q_T)$ where $q_T = U(q_1, q_2)$. In the case where resources are not substitutable across the tradable and non-tradable sectors, the change in welfare is given by the change in utility of the tradable goods times its share. In this case we will obtain the desired expression.

L Optimality of one country's exit

Using the law of motion of $x_i = X - z$, the definition of y_i , and Ito's lemma we obtain:

$$dy_{i} = 2x_{i} dx + \frac{1}{2} 2\sigma^{2} E\left(\frac{n-1}{n} dw_{i} - \frac{1}{n} \sum_{j \neq i} dw_{j}\right)^{2} = 2x_{i} dx + \frac{1}{2} 2\sigma^{2} \frac{n-1}{n} dt$$

$$= \left[\sigma^{2} \frac{n-1}{n} - 2\mu x_{i}^{2}\right] dt + 2x_{i} \sigma\left(\frac{n-1}{n} dw_{i} - \frac{1}{n} \sum_{j \neq i}^{n} dw_{j}\right)$$

$$= \left[\sigma^{2} \frac{n-1}{n} - 2\mu y_{i}\right] dt + 2\sigma \sqrt{\frac{n-1}{n} y_{i}} dw_{y}$$
(A-41)

Since

$$dY = \left[(n-1)\sigma^2 - 2\mu Y \right] dt + 2\sigma \sum_{i=1}^n x_i \, dw_i = \left[(n-1)\sigma^2 - 2\mu Y \right] dt + 2\sigma \sqrt{Y} \, dw$$

Then

$$E \left[dy_i \, dY \right] = E \left[2 \, x_i \, \sigma \left(\frac{n-1}{n} dw_i - \frac{1}{n} \sum_{j \neq i}^n dw_j \right) \left(2\sigma \, \sum_{s=1}^n x_s \, dw_s \right) \right]$$
$$= 4 \, \sigma^2 \, x_i^2 \, dt - 4 \, \sigma^2 \frac{x_i}{n} \left(x_i + \sum_{s \neq i}^n x_s \right) \, dt = 4 \, \sigma^2 \, y_i \, dt$$

Note that since $\sum_{i=1}^{n} x_i = 0$ then for a given Y, let $y_i = x$ and let $y_{-i} = -mx$ for $1 \le m \le n-1$ then $Y = y + \frac{m}{m^2}y$ so $Y = y\frac{m}{m+1}$ then setting m = n-1, its highest value, we obtain $y \le \frac{n-1}{n}Y$. Letting w_y and w the BM's of the process for y and Y respectively we have that:

$$4 \sigma^2 y \, dt = \mathbf{E} [dy \, dY] = 4 \sigma^2 \sqrt{y \, \frac{n-1}{n} \, Y} \, \mathbf{E} [dw_y \, dw] \, ,$$

and thus

$$\operatorname{E}\left[dw_y \ dw\right] = \sqrt{\frac{y}{Y} \frac{n}{n-1}} \ dt \ .$$

To show that $\min_{y,Y} v(Y, y) \leq -\Phi/n$ note that $v(Y, Y\frac{n-1}{n}) < v(Y, Y\frac{1}{n})$ for all $Y < \overline{Y}$, which follows because the flow return function used to construct v(Y, y) is strictly decreasing in y, and because the Markov process for y is monotone. Then since $v(Y, \frac{Y}{n}) = V(Y)/n$ for all $0 \leq Y \leq \overline{Y}$, and $V(\overline{Y}) = -\Phi/n$. \Box

M Finite Difference Approximation to v

Here we describe the discretization procedure we follow to compute v(y, Y), following Kushner and Dupuis (2001). First, it is convenient to rescale y as $g = \delta y$. We then have:

$$dg = \left[\delta \sigma^2 \frac{n-1}{n} - 2\mu g\right] dt + 2\sqrt{\delta \sigma^2 g \frac{n-1}{n}} dw_y \tag{A-42}$$

with $\mathbb{E}[dg \, dY] = 4 \, \sigma^2 g \, dt$ and $\mathbb{E}[dg^2] = 4 \, \sigma^2 g \, \delta \, \frac{n-1}{n}$. We consider the following discrete time, discrete state Markov process approximation around a point $w \equiv (Y, g)$. At each point w for which w = (Y, g) and $Y < \overline{Y}$.

We will set

$$\delta = n/(n-1) \text{ so that } W \equiv \{ w = (g, Y) \in \mathbb{R}^2_+ : 0 \le g \le Y \text{ and } 0 \le Y \le \overline{Y} \}$$

We will consider a grid on W and use the formulae described above for the probabilities for all values for which 0 < g < Y and 0 < Y and $Y < \overline{Y}$. On the boundary of the set W we use different expressions since this case is not explicitly considered in Kushner and Dupuis $(2001)^{12}$

We use b(w) is a two dimensional vector with the drift of Y and g given our choice of δ :

$$b_1(w) = \sigma^2 (n-1) - 2\mu Y$$
 and $b_2(w) = \delta \sigma^2 \frac{n-1}{n} - 2\mu g$

¹²There are two features that makes the diffusion degenerate: the first is that as Y goes to zero the system becomes deterministic, and the second is that for g = Y the two processes are perfectly correlated. Additionally, we want to design a discrete time discrete state Markov process approximation that keeps the state on the feasible set for the continuous time solution.

and $a_{ij}(w)$ for the elements of the matrix:

$$\begin{array}{ll} a_{11}(w) &\equiv& \frac{1}{dt} \mathbb{E}[dY^2] = 4 \, \sigma^2 \, Y \ , \ a_{22}(w) \equiv \frac{1}{dt} \mathbb{E}[dg^2] = 4 \, \sigma^2 \, \delta \, g \, \frac{n-1}{n} \ \text{and} \\ a_{12}(w) &\equiv& \frac{1}{dt} \mathbb{E}[dg \, dY] = 4 \, \sigma^2 \, g \ . \end{array}$$

We use e_i is the unit vector in \mathbb{R}^2 with a one in position *i*. We are now ready to describe the expressions for each case:

(I) Case $g < Y < \overline{Y}$. In this case the process can move to any of the following eight adjacent position in the rectangular grid. The probabilities are given by:

$$\Pr(w \pm e_i h \mid w) = \left[a_{ii}(w)/2 - a_{ij}(w)/2 + hb_i^{\pm}(w) \right] / Q(w)$$

$$\Pr(w + e_i h + e_j h \mid w) = a_{ij}^{+}(w) / 2Q(w)$$

$$\Pr(w - e_i h + e_j h \mid w) = a_{ij}^{-}(w) / 2Q(w)$$

for i,j=1,2 and $i\neq j,$, where where the super-index \pm denotes the positive and negative part of a scalar as in

 $\begin{array}{rcl} d^+ &=& |d| \mbox{ if } d>0 \mbox{ and } = 0 \mbox{ otherwise, and} \\ d^- &=& |d| \mbox{ if } d<0 \mbox{ and } = 0 \mbox{ otherwise ,} \end{array}$

where the factor Q(w) is defined as

$$Q(w) \equiv a_{11}(w) + a_{22}(w) - a_{12}(w) + h|b_1(w)| + |b_2(w)|$$

Notice that since $\delta = n/(n-1)$ we have $a_{22}(w) \ge a_{12}(w)$, and thus all the probabilities are non-negative. The length of the time period at node w is given by

$$\Delta t(w) = \frac{h^2}{Q(w)}$$

Note that if w = (Y, 0) or then $g' \ge g$ with probability one, and if w = (0, 0) then both g' and Y' are weakly higher with probability one.

(II) Case g = Y or w = (g, g) and $0 \le Y = g < \overline{Y}$. Note that $a_{11}(w) = a_{22}(w) = a_{12}(w) = 4\sigma^2 Y$. Here we let:

$$\Pr(w + e_1h + e_2h \mid w) = \frac{a_{11}(w)/2 + hb_2^+(w)}{Q(w)},$$

$$\Pr(w - e_1h - e_2h \mid w) = \frac{a_{11}(w)/2 + hb_2^-(w)}{Q(w)},$$

$$\Pr(w + e_1h \mid w) = h\frac{b_1(w) - b_2(w)}{Q(w)},$$

and all other probabilities are zero. In this case the length of the time period is:

$$\Delta t(w) = \frac{h^2}{Q(w)} \text{ and } Q(w) = a_{11}(w) + h(|b_2(w)| + b_1(w) - b_2(w))$$

We require

$$a_{11}(w) + hb_1(w) > 0$$

for all probabilities be well defined. Note that for g = Y we have $b_2(w) < b_1(w)$. Also both b_1 and b_2 are decreasing in g = Y and strictly positive at g = Y = 0. Furthermore $a_{11}(w) = 4\sigma^2 Y \ge 0$. Hence, at least for h small enough and g = Y > 0the three probabilities are strictly positive. For g = Y = 0 two probabilities are strictly positive.

Let $h = \overline{Y}/(M-1)$ for an integer M > 1, and define the grid \mathbb{W} with M(M+1)/2 elements as

$$\mathbb{W} = \left\{ (Y_i, g_j) : Y_i = \frac{i-1}{M-1} \,\overline{Y} \,, \ i = 1, ..., M \,, \ g_j = \frac{j-1}{M-1} \,\overline{Y} \,, \ 1 \le i \le j \right\}$$

We denote the value function $v : \mathbb{W} \to \mathbb{R}$ as $v_{i,j} = v(Y_i, g_j)$. We define the approximation to the pde in 5 different cases, the interior of W and its boundaries as follows:

(a) For i = M and j = 1, ..., M:

$$v_{M,j} = -\Phi/n , \qquad (A-43)$$

(b) For i = 3, ..., M - 1 and $2 \le j \le i - 1$:

$$v_{i,j} = \Delta t_{i,j} \left(\alpha + \left(\frac{n-1}{n} \right)^2 \beta \frac{j-1}{M-1} \right) +$$

$$+ e^{-r\Delta t_{i,j}} \sum_{\substack{i'=i\pm 1, \, j'=j\pm 1}} \Pr\left(i', j' \mid i, j\right) v_{i',j'}$$

$$+ e^{-r\Delta t_{i,j}} \sum_{\substack{i'=i\pm 1, \, j'=j}} \Pr\left(i', j' \mid i, j\right) v_{i',j'}$$

$$+ e^{-r\Delta t_{i,j}} \sum_{\substack{i'=i, \, j'=j\pm 1}} \Pr\left(i', j' \mid i, j\right) v_{i',j'} ,$$
(A-44)

In this case $\Delta t_{i,j}$ and $\Pr(i', j' \mid i, j)$ are given by the expressions in case (I).

(c) For i = 2, ..., M - 1 and j = i:

$$v_{i,j} = \Delta t_{i,j} \left(\alpha + \left(\frac{n-1}{n}\right)^2 \beta \frac{j-1}{M-1} \right) +$$

$$+ e^{-r\Delta t_{i,j}} \sum_{\substack{i'=i+1, \, j'=j+1 \\ i'=i-1, \, j'=j-1}} \Pr\left(i', j' \mid i, j\right) v_{i',j'}$$

$$+ e^{-r\Delta t_{i,j}} \sum_{\substack{i'=i+1, \, j'=j \\ i'=i+1, \, j'=j}} \Pr\left(i', j' \mid i, j\right) v_{i',j'} ,$$

$$(A-45)$$

In this case $\Delta t_{i,j}$ and $\Pr(i', j' \mid i, j)$ are given by the expressions in case (II).

(d) For i = 2, ..., M - 1 and j = 1:

$$v_{i,1} = \Delta t_{i,1} \alpha + e^{-r\Delta t_{i,1}} \sum_{\substack{i'=i\pm 1, \, j'=j+1 \\ i'=i\pm 1, \, j'=j}} \Pr\left(i', j' \mid i, 1\right) v_{i',j'}$$

$$+ e^{-r\Delta t_{i,1}} \sum_{\substack{i'=i, \, j'=1+1 \\ i'=i, \, j'=1+1}} \Pr\left(i', j' \mid i, 1\right) v_{i',j'},$$
(A-46)

In this case $\Delta t_{i,j}$ and $\Pr(i', j' \mid i, j)$ are given by the expressions in case (I).

(e) For i = j = 1:

$$v_{1,1} = \Delta t_{1,1} \alpha + e^{-r\Delta t_{1,1}} \sum_{\substack{i'=i+1, j'=j+1 \\ i'=i+1, j'=j}} \Pr(i', j' \mid 1, 1) v_{i',j'} + e^{-r\Delta t_{1,1}} \sum_{\substack{i'=i+1, j'=j \\ i'=i+1, j'=j}} \Pr(i', j' \mid 1, 1) v_{i',j'},$$

In this case $\Delta t_{i,j}$ and $\Pr(i', j' \mid i, j)$ are given by the expressions in case (II).

$$\begin{split} v(Y, y) &= \mathbb{E}\left[\int_{0}^{\tau(\bar{Y})} e^{-rt} \left(\alpha - \frac{\beta}{2} y(t)\right) dt - e^{-r\tau(\bar{Y})} \frac{\Phi}{n} \mid Y(0) = Y, \ y(0) = y\right] \\ &= \mathbb{E}\left[\int_{0}^{\tau(\bar{Y})} e^{-rt} \left(\alpha - \frac{\beta (n-1)}{2n} \frac{n}{n-1} y(t)\right) dt - e^{-r\tau(\bar{Y})} \frac{\Phi}{n} \mid Y(0) = Y, \ y(0) = \frac{n-1}{n} \frac{n}{n-1} y(t) \right] \\ &= \tilde{v}\left(Y, \ y \frac{n}{n-1}\right), \end{split}$$

where

$$\tilde{v}(Y,g) \equiv \mathbb{E}\left[\int_{0}^{\tau(\bar{Y})} e^{-rt} \left(\alpha - \frac{\beta (n-1)}{2 n} g(t)\right) dt - e^{-r\tau(\bar{Y})} \frac{\Phi}{n} \mid Y(0) = Y, \ g(0) = g\right]$$

for $g(t) = \frac{n}{n-1} \ y(t)$ with law of motion given by equation (A-42)